Adding Documents in WINS

1. Click the Documents link

• Click this link to manage and display documents associated with this sponsor. You can upload, view or delete documents.

WINS WASHINGTON INTEGRATED NUTRTION SYSTEM	Welcome Edgar Waters Sponsor - User Sign Out Edit Your Account
😭 Home 📫 Reports 🕕 Info	Session Timeout: 19:35
America School District (159957)	Go to Site: 🔽 🗸
Sponsor Profile Applications Sites Shared Calendar Claims Accounts Sponsor Information Current Overview Verification	

2. Document Manager

• The Document Manager window will open. From here you can create folders and add files.

Doc	cument Manager
Current Location: Sponsor	Add File to Current Folder Create a New Folder
	Close

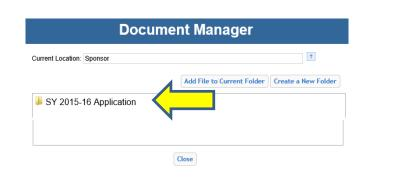
3. Create New Folder

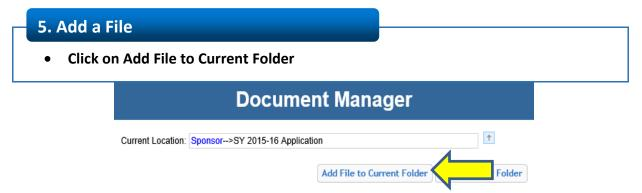
- Click on the Create a New Folder button, a new box will open asking you to enter a folder name.
- Type in the name of the folder and then click on Save.

Document Manager		
Please enter a folder name and click Save.		
Current Folder:		
New Folder Name: SY 2015-16 Application *		
Save		

4. Add a File

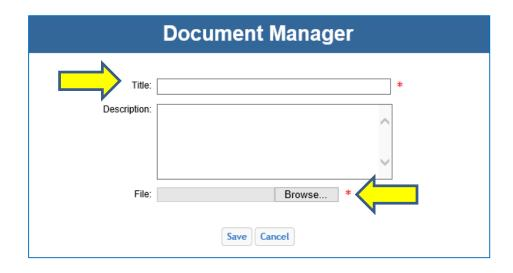
• Click on the folder that you created





6. Add a File

- Title your document (we recommend you name it to be easily identifiable).
- Click Browse to locate the file on your computer.



7. Add a File

• Click on the document and then click open.

🔄 🌛 👻 ↑ 📃 Desktop		~ ^で	Search Desk	top 🖌
Organize New folder				- 🔲 (
Favorites	^		Size	Item type
Downloads Recent places		FRM Bulletin 015-14LEedit Adding Documents in WINS	269 KB 281 KB	Microsoft We
		 2014-15 Value of Commodities Shipped report Notes from Smarter Lunchroom Training 	233 KB 28 KB	Microsoft We Microsoft We
Libraries Documents		TrainingTracker_ver1.0 School Meal Programs Free and Reduced Price Meal Materials Bulletin	2,284 KB 267 KB	Microsoft Ac Microsoft We
Interest Sectors		Preparing Successful ART and Team Nutrition Grants School Meal Programs Paper Application Packet Checklist	3,054 KB 31 KB	Microsoft Po Microsoft We
Julieos		School Meal Programs Application Inform Sectification regarding Lobbying	24 KB 134 KB	Microsoft Wo Adobe Acrob
🔩 Homegroup		FRM Bulletin #2LEedit	267 KB 230 KB	Microsoft Wo
🛸 Computer 🗳 Local Disk (C:)		Food Distribution Program web page mock up	36 KB	Microsoft We
See Drive leanne.eko (H:)	~	oppUSDA-FNS-CNTN-FY2015-cidUSDA-FNS-CNTN-FY2015	2,411 KB	Adobe Acrol
File name: Certific	ation r	egarding Lobbying	All Files (*.*)	

8. Add a File

• Then click on Save.

Document Manager				
Title:	Certification regarding Lobbying	*		
Description:	^			
	~			
File:	C:\Users\leanne.eko\Desł Browse *			
Save Cancel				

9. Add a File

- The file will be added.
- You can view or delete the document.
- Repeat the process for each form you need to upload.
- When you are finished, click on close.

Document Manager

Current Location: Sponsor>SY 2015-16 Applicati	on	T					
	Add File to Current Folder	Create a New Folder					
☆ ➤ Certification regarding Lobbying (Certification)	∾ 🗶 Certification regarding Lobbying (Certification regarding Lobbying.pdf)						
L	Close						

Washington Integrated Nutrition System