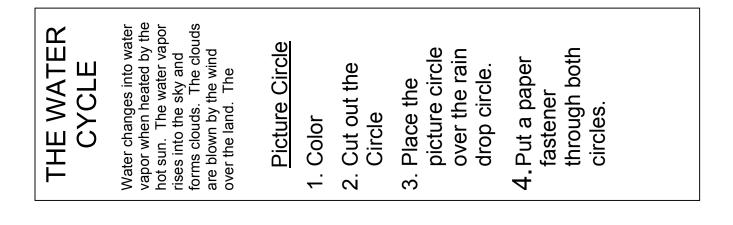
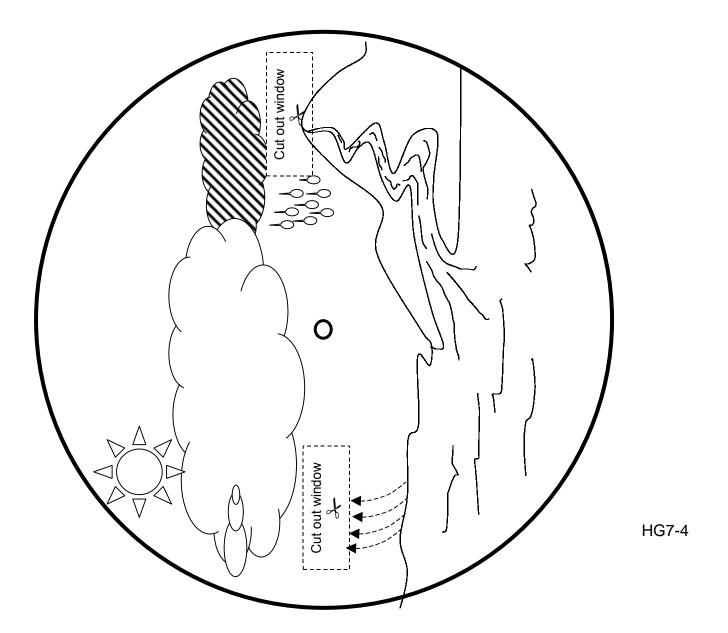
	Concept/Topic: I	Hunting and	d Gathering	Week 7		
Essential Question: 3	Why does hunting and gathering occur in cycles?					
Guiding Question: F	What is a cycle?					
Social Studies Learning Outcomes:	Students will learn how human activities relate to seasonal cycles.					
Literacy Development Learning Outcomes:	Students will be able to: Reading Skills			s:		
	• understand the importance of sequence		Sequencing			
	of events		Reading for meaning			
	<ul> <li>distinguish between fiction and non- fiction</li> </ul>		Illustration- caption match			
	<ul> <li>build vocabulary through reading</li> </ul>					
	<ul> <li>retell and recount story order</li> </ul>					
	write a formal thank you letter					
EALR(s):	Reading:1.1, 1.2, 1.3, 1.4, 2.1, 2.2,2.3, 3.1, 3.2		Writing:	1.1, 1.2, 1.3, 2.2, 2.3		
	Communication:	Social Studies:		Other: Science		
Suggested Books:	Winter Months –Indian Reading Series level V, book 11.					
	Story of the Seasons – Indian Reading Series level III, book 1.					
	Water Story –Indian Reading Series level II, book 6.					
	Lifecycle of a Canoe – Romaine Culpepper.					
	• Swimmer –Shelley Gill.					
	Secret of Animal World –Andrew Damos.					
	Animal Life Cycles Science Series –Evon-Moor.					
	Indians of Washington and the Environment – Project Learning Tree.					
	<ul> <li>Indians of the Northwest Coast –Cobblestone.</li> </ul>					
	• Salmon: Tireless Travelers in Secrets of the Animal World series–Andrew Llamas.					
Vocabulary/ Language Development (words, phrases):	calendar, circle, cycle, dawn, dusk, earth, freeze, frost, melt, moon, routine, schedule, shape, shine, snow, solstice, sun, wind.					
	Butcher paper, clocks.					

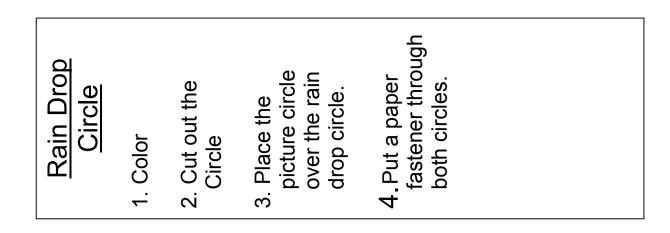
Monday	Tuesday	Wednesday	Thursday	Friday				
Morning Circle								
<ul> <li>Say, "List things in the classroom that are shaped like a circle."</li> <li>Define cycle – refer to season chart.</li> <li>Say, "What season is this? What is the weather? What are we doing in this season?"</li> </ul>	<ul> <li>Tell students, "We have cycles in our own lives."</li> <li>Introduce and model a circular chart showing your daily routine. Include pictures in the circle and label them.</li> </ul>	• Introduce elder and have them talk about a nature cycle: life of salmon, life of cedar tree.	<ul> <li>Introduce the water cycle.</li> <li>Ask, "How does a clock illustrate a cycle?"</li> </ul>	• Discuss animal life cycles. Do a KWL chart.				
Shared Reading								
• Read How the Seasons Come to Be.	• Read a "dawn to dusk" story, such as Secret of the Animal World or A Day in Johnny's Life.	• Share <i>Swimmer,</i> a book on the life cycle of salmon.	<ul> <li>Read book on water cycle.</li> </ul>	<ul> <li>Read from books on cycles.</li> <li>Have students read for meaning, pull information and record on KWL chart.</li> </ul>				
Individual, Paired, o	or Small Group Work		***************************************	Anno ann ann ann ann ann ann ann ann ann				
<ul> <li>Have students write individually, or scribe for class if appropriate.</li> <li>Ask, "Do you agree with the animals? Should winter be 3 months or longer?" Discuss.</li> <li>Graph the results.</li> </ul>	<ul> <li>Make a picture schedule of a day (from waking to going to bed) and match with descriptive words.</li> <li>Have students draw pictures of daily routines on a circular chart. Label and match.</li> </ul>	<ul> <li>Make a class story from the elder's wisdom.</li> <li>Have students write a thank-you note to elder, telling the elder what they learned.</li> </ul>	<ul> <li>Have students illustrate and label a water cycle.</li> <li>Have older students use complete sentences.</li> <li>Have students make a clock or a water cycle wheel.</li> </ul>	<ul> <li>Have students work in pairs to choose an animal.</li> <li>Students illustrate the animal's cycle, color pre-made paper or write about the animal; label.</li> </ul>				
Teacher Instruction								
<ul> <li>Use cycle or season chart from Monday, week 5.</li> <li>Contact elder for Wednesday.</li> </ul>	<ul> <li>Make overheads of several students' work.</li> </ul>	<ul> <li>Find book on the water cycle.</li> <li>Make copies of water cycle (see HG 7.4).</li> <li>Make a clock sample.</li> </ul>	<ul> <li>Find books on various cycles: plants, animals, butterfly, frog, etc.</li> </ul>					

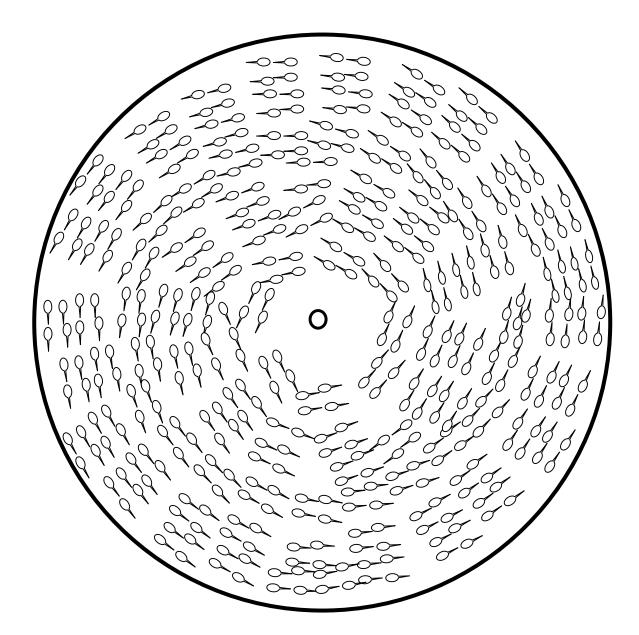
## Concept/Topic: Hunting and Gathering Week 7 Day 4 Morning Circle Activity: The Water Cycle

The instructions for reproducing and assembling the Picture Circle and the Rain Drop Circle to make a water cycle wheel are on the following pages.









HG7-5