# Washington State

Standardized
High School Transcript



**Public Instruction** 

**Developer / User Guide** 

**Edition 6.2** 

**Updated August 2017** 

#### Office of Superintendent of Public Instruction

**Old Capitol Building** 

P.O. Box 47200

Olympia, WA 98504-7200

For more information about the contents of this document, please contact:

Katie Weaver Randall

Director of Student Information, OSPI

E-mail: Katie.WeaverRandall@k12.wa.us

Phone: (360) 725-6356

OR

Ashley Colburn

Student Information, OSPI

E-mail: Ashley.Colburn@k12.wa.us

Phone: (360) 725-4984

OR

Lisa Ireland

Student Information, OSPI

E-mail: Lisa.Ireland@k12.wa.us

Phone: (360) 725-6358

This document is available online at:

http://www.k12.wa.us/transcripts



### **Table of Contents**

1 Introduction	3
2 LAYOUT	5
2.1 Header	
2.1.1 STUDENT INFORMATION Section	8
2.1.1.1 LEGAL NAME	
2.1.1.2 DISTRICT IDENTIFICATION NUMBER	
2.1.1.3 BIRTHDATE	
2.1.1.4 PARENT(S)/GUARDIAN(S)	
2.1.2 (ADMINISTRATIVE INFORMATION) Section	
2.1.2.1 REPORT DATE	
2.1.2.2 GRADUATION DATE	
2.1.2.3 State Student ID (SSID)	
2.1.2.4 GRADUATION REQUIREMENTS YEAR	
2.1.3 SCHOOL OF RECORD Section	
2.1.3.1 SCHOOL NAME	
2.1.3.2 SCHOOL ADDRESS	20
2.1.3.3 SCHOOL PHONE NUMBER	
2.1.3.4 SCHOOL DISTRICT NAME	22
2.2 Body	23
2.2.1 SCHOOLS ATTENDED	
2.2.1.1 Entry	
2.2.1.2 Exit	
2.2.1.3 School	
2.2.1.4 City, State	
2.2.2 COURSE DESIGNATION KEY	
2.2.3 ACADEMIC RECORD	
2.2.3.1 State Crs Code	
2.2.3.2 Dist Course Code	
2.2.3.3 Description	
2.2.3.4 Ltr Grd	
2.2.3.5 Cred Earn	38
2.2.3.6 Cred Attp	
2.2.3.7 Course Dsg	
2.2.3.8 MO/YR	41
2.2.3.9 GRD LEV	42
2.2.4 REPORT PERIOD AND CUMULATIVE SUMMARY	43
2.2.4.1 Grd Lev	44
2.2.4.2 Mo/Yr	45
2.2.4.3 Cred Earn	46
2.2.4.4 Cred Attp	47
2.2.4.5 GPA Earn	48
2.2.4.6 GPA Attp	49
2.2.4.7 GPA Pts	50
2.2.4.8 GPA	52
2.2.4.9 Cumulative: (Summary)	53
2.2.4.9.1 Cred Earn	54
2.2.4.9.2 Cred Attp	55
2.2.4.9.3 GPA Earn	56
2.2.4.9.4 GPA Attp	57
2.2.4.9.5 GPA Pts	58
2.2.4.9.6 GPA	59
2.2.5 ADDITIONAL STATE REQUIREMENTS	
2.2.5.1 READING STANDARD (Ending with the Class of 2015)	61

2.2.5.1.1 (READING STANDARD Status)	62
2.2.5.2 WRITING STANDARD (Ending with the Class of 2015)	63
2.2.5.2.1 (WRITING STANDARD Status)	
2.2.5.3 ENGLISH LANGUAGE ARTS STANDARD (Beginning with the Class of 2014)	65
2.2.5.3.1 (ENGLISH LANGUAGE ARTS STANDARD Status)	
2.2.5.4 MATHEMATICS STANDARD (Beginning with the Class of 2013)	67
2.2.5.4.1 (MATHEMATICS STANDARD Status)	68
2.2.5.6 SCIENCE STANDARD (Beginning with the Class of 2017)	69
2.2.5.6.1 (SCIENCE STANDARD Status)	
2.2.5.7 HIGH SCHOOL & BEYOND PLAN	71
2.2.5.7.1 (HIGH SCHOOL & BEYOND PLAN Status)	72
2.2.5.8 CULMINATING PROJECT (Ended with students who graduated in 2014)	73
2.2.5.8.1 (CULMINATING PROJECT Status)	74
2.2.5.9 WASHINGTON STATE HISTORY	75
2.2.5.9.1 (WASHINGTON STATE HISTORY Status)	76
2.2.5.10 CERTIFICATE OF ACADEMIC ACHIEVEMENT or CERTIFICATE OF INDIVIDUAL ACHIEVEMENT	77
2.2.5.10.1 (CERTIFICATE OF ACADEMIC ACHIEVEMENT or CERTIFICATE OF INDIVIDUAL ACHIEVEMENT Status)	
2.2.5.11 WASHINGTON STATE SEAL OF BILITERACY (Beginning with the Class of 2015)	79
2.2.5.11.1 (WASHINGTON STATE SEAL OF BILITERACY Status)	80
2.2.5.12 WASHINGTON STATE HIGHER EDUCATION PLACEMENT AGREEMENT (Beginning with the Class of 2016)	81
2.2.5.12.1 (WASHINGTON STATE HIGHER EDUCATION PLACEMENT AGREEMENT Status)	
2.2.6 ADDITIONAL DISTRICT REQUIREMENTS	
2.2.6.1 Additional District Requirements	
2.2.6.1.1 (ADDITIONAL DISTRICT REQUIREMENTS Status)	
2.2.7 END OF TRANSCRIPT RECORD	86
2.2.8 Seal of District	87
2.3 Footer	88
2.3.1 YOUR LOGO HERE	
2.3.2 (AUTHORIZATION) Section	90
2.3.2.1 AUTHORIZATION SIGNATURE	
2.3.2.2 AUTHORIZED SIGNATURE	92
2.3.2.2 TITLE	93
2.3.2.3 DATE	_
2.3.3 PAGE	
Appendices	
Appendix A – Examples	
Example #1 – Current Format and Alignment	
Example #2 – Class of 2016 with a CAA and Washington State Seal of Biliteracy	
Example #3 (page 1) – Class of 2016 without a CAA or CIA but with Proficiency in Washington State Seal of Biliteracy	
Example #3 (page 2) – Class of 2016 without a CAA or CIA but with Proficiency in Washington State Seal of Biliteracy	
Appendix B – References	
Appendix C – Associated Washington Administrative Code	
Appendix D – Data Type Definitions	104
Appendix F – Change Loa	105

### 1 Introduction

Washington State public high schools that serve students who are attempting high school credit are required to use the Washington State Standardized High School Transcript. This guide provides the specifications for the standardized transcript, and this guide is only intended for public schools that fall under the supervision of The Office of Superintendent of Public Instruction. Home schools and private schools are not required to follow the same transcript regulations.

The Washington State Standardized High School Transcript underwent a major revision in October 2004, effective fall 2005. That revision included significant changes made to both the content and layout of the document. The revisions of October 2004 were documented in Version 1.0 of this guide.

Since that time, the October 2004 new requirement to post WASL scores on the high school transcript was subsequently deleted during the 2006 legislative session (ESSB 6475). This change was to be implemented no later than June 2007.

In the 2007 legislative session, two additional changes to the High School Transcript were signed into law. First, the ownership of the transcript rules has transferred from the State Board of Education to that of the Office of Superintendent of Public Instruction. Second, changes to the requirements for a Certificate of Academic Achievement and for a Certificate of Individual Achievement necessitate additional clarification to the documentation of transcript entries.

In November 2010, a High School Transcript Advisory Committee was formed to evaluate and make recommendations regarding the High School Transcript. This committee consisted of representatives of OSPI, State Board of Education, Office of the Attorney General, institutions of higher education, and school districts. Based on the recommendations of this committee and public input, the transcript was revised to include the graduation requirements year, state course codes, Washington State History in the "Additional State Requirements" section, additional course designation codes, and a new "Additional District Requirements" section that is optional for districts to use. The new transcript formats, elements, and values are required for all high school student transcripts starting in the 2012–13 school year; however, the content in the "Additional State Requirements" section is still based on the student's graduation requirement year. These changes are to be implemented no later than December 31, 2012.

It is with these changes that this guide has been updated in order to provide clear guidance to the rules that districts may follow in implementing high school transcript reporting requirements. In addition, this guide is intended to assist the design work and development necessary to produce a successful production of Washington State Standardized High School Transcripts.




Fig. 1-a

Fig. 1-b

#### Conventions of this guide:

Items found in parentheses () are implied information. Explicit headings or descriptors for the data element that is enclosed in parentheses are thought to be unnecessary.

In formatting, the use of ellipsis in describing a data element's format indicates that the data type is of variable length from 1 to the maximum length of field.


#### For example:

X... would be the format for SCHOOL NAME where the school's name could be of one or more characters.

### 2 Layout

The transcript document has three primary sections; a header, a body and a footer.

An overall theme to the layout is that if a data element does not apply to a student, the data element and associated headings for the data element should not be printed. For example, students who have earned a CAA or a CIA should only have one or the other of the CAA/CIA determinations printed on the transcript, and students who have not earned either should not have either determination printed on the transcript (see the data element sections for these two elements for more information).



#### Fonts:

The target font to layout the document for variable data is Courier<sup>®</sup>.

The target font to layout the document for form data is Arial<sup>®</sup>.

These fonts were chosen to accommodate both laser printers and line printers, keeping the look and feel of the document relatively the same regardless of the print technology used to produce the document.

**Please note:** Due to variations in printer technologies some size parameters provided within this guide are approximations. Where data element size can be approximated these elements will be so indicated. Data elements that are fixed in size will be indicated only by the absolute size of the element.

#### **Type Case:**

The variable data stream elements found in this document have type case parameters. In general, for headings of sections and subsections the type case is all upper case, heading elements within sections or subsections are of mixed case (first character of each word or word abbreviation is upper case and the rest of the word or word abbreviation is lower case), all upper case is used for non-heading data (e.g., the actual student's legal name would be in all upper case).

#### **Paper Stock:**

Transcript paper must be white in color and 8.5x11 inches in size.

There is no requirement to use 'secure paper' when producing printed transcripts.

The recommended minimum paper specification is as follows:

- 20lb
- 8.5x11 inches
- 84 brightness
- White
- Standard Business paper

#### **Shading:**

The color of the shaded areas should be gray. There is no specification for the degree of shading on the printed document for areas that are shaded on the form. It is recommended that the degree of shading be kept very light. This recommendation is to address the possible business need to FAX a transcript without having the information in the shaded area turn to black by some FAX machines.

### 2.1 Header

The header section of the Washington State Standardized High School Transcript is comprised of STUDENT INFORMATION, SCHOOL OF RECORD information and administrative information.


STUDENT INFORMATION	WASHINGTON	N STATE HIGH SCHOOL	SCHOOL OF RECORD
		TRANSCRIPT	
LEGAL NAME (LAST, FIRST MIDDLE) [and other/former names used]	MM/DD/YYYY	GRADUATION DATE MM/YYYY	SCHOOL NAME, ADDRESS, PHONE NUMBER  XXXXXXXXXXXXXXXXXXXXXXXXXXXXXXXXXXX
XXXXXXXXXXXXXXXXXXXXXXXXXXXXXXXXXXXXXX	Grade Point Table A =4.0 A- =3.7 B+ =3.3 B =3.0 B- =2.7 C+ =2.3	NOT USED IN G.P.A. P/N Pass/No Pass CR/NC Credit/No Credit S/U Satisfactory/Unsatisfactory Withdraw SSID:	XXXXXXXXXXXXXXXXXXXXXXXXXXXXXXXXXXXXXX
XXXXXXXXXXXXXXXXXXXXXXXXXXXXXXXXXXXXXX	C = 2.0 C- = 1.7 D+ = 1.3 D = 1.0 E or F = 0.0	#### ### ###  GRADUATION REQUIREMENTS YEAR:  YYYY	SCHOOL DISTRICT NAME  XXXXXXXXXXXXXXXXXXXXXXXXXXXXXXXXXXX

Fig. 2.1-a

STUDENT INFO	RMATION		N STATE HIGH SCHOOL TRANSCRIPT	SCHOOL OF RECORD
LEGAL NAME (LAST, FIRST MIDDLE) [and COURTIS, MARTHA PARKE	other/former names used]	REPORT DATE GRADUATION DATE 06/15/2015 01/2015		SCHOOL NAME, ADDRESS, PHONE NUMBER EVERETT HS
		Grade Point Table A = 4.0 A- = 3.7 B+ = 3.3 B = 3.0	NOT USED IN G.P.A. P/N Pass/No Pass CR/NC Credit/No Credit S/U Satisfactory/Unsatisfactory W Withdraw	2416 COLBY AVE EVERETT, WA 98207
DISTRICT IDENTIFICATION NUMBER 123456 PARENT(S)/GAURDIAN(S)	BIRTHDATE 09/29/1996	B- = 2.7 C+ = 2.3 C = 2.0 C- = 1.7	9876 543 210	425-339-4400
WASHINGTON, GEORGE WASHINGTON, MARTHA		D+ =1.3 D =1.0 E or F =0.0	graduation requirements year: 2015	EVERETT SCHOOL DISTRICT

Fig. 2.1-b

#### 2.1.1 STUDENT INFORMATION Section







Fig. 2.1.1-a

Fig. 2.1.1-b

**Description**: The STUDENT INFORMATION section contains data elements that describe student demographic information.

**Notes**: The heading for this section should be found on the pre-printed form or on the forms overlay.

#### **2.1.1.1 LEGAL NAME**






Fig. 2.1.1.1-a

Fig. 2.1.1.1-b

Data Type: Character Length: approx. 36 Number of Lines: approx. 5

Format: X..., X... X...


**Description**: The student's legal name including their last name, first name and if applicable their middle name(s) or middle initial(s) and other or former names used. The layout should be as follows: Last Name, First Name MI.

**Business Rules**: All known current and former legal names should be printed in the space provided as well as other names used.

**Notes**: Space is provisioned on the document to include the student's current legal name as well as any known former legal names they may have been known by in the past as well as other/former names used. Where former names are known but it is not legally allowed to release said name(s), do not provided these names (e.g., witness relocation protection).

**Example: CURTIS, MARTHA PARKE** 

#### 2.1.1.2 DISTRICT IDENTIFICATION NUMBER






Fig. 2.1.1.2-a

Fig. 2.1.1.2-b

Data Type: Character Length: approx. 23 Number of Lines: approx. 1

Format: X...


**Description**: The student's district student identification number (if applicable).

**Business Rules:** 

Notes: This is not the State Student Identification Number (SSID).

**Example**: 123456

#### **2.1.1.3 BIRTHDATE**



STUDENT INFORM	MATION
LEGAL NAME (LAST, FIRST MIDDLE) [and oth CURTIS, MARTHA PARKE	her/former names used]
DISTRICT IDENTIFICATION NUMBER	BIRTHDATE 09/29/1996
PARENT(S)/GAURDIAN(S) WASHINGTON, GEORGE WASHINGTON, MARTHA	

Fig. 2.1.1.3-a

Fig. 2.1.1.3-b

Data Type: Date Length: 10 Number of Lines: 1

Format: MM/DD/YYYY


**Description**: The student's birthdate.

**Business Rules:** 

Notes:

Example: 10/12/1969

### 2.1.1.4 PARENT(S)/GUARDIAN(S)






Fig. 2.1.1.4-a

Fig. 2.1.1.4-b

Data Type: Character Length: approx. 36 Number of Lines: 2

Format: X..., X... X...

**Description**: The student's parent's name(s) and/or the student's guardian's name(s) including their last name, first name and if applicable middle name(s) or middle initial(s).

**Business Rules:** 

Notes:

Example: WASHINGTON, GEORGE

### 2.1.2 (ADMINISTRATIVE INFORMATION) Section

WAS	HINGTON	STAT	re e	IIGH	SCHOOL
	TI	RANS	CRIE	т	
	RT DATE				ION DATE
MM/D	D/YYYY			MM/	YYYY
Grade Po	oint Table	NOT US	ED IN	G.P.A.	
A	=4.0	P/N		No Pas:	
A-	=3.7			t/No C	
B+	=3.3				y/Unsatisfactory
В	=3.0	M	Witho	raw	
B-	=2.7				
C+	=2.3	SSID:			
c c-	=2.0 =1.7	*****	*****	****	
D+	=1.7	<del>nnnn</del>	<del>"""</del>	<del>,,,,,</del>	
	=1.3				
D	=1.0	G)	RADUAT	ION REC	UIREMENTS YEAR:
E or F	-0.0	1000		VA	////

WA:	SHINGTON	STAT	ΓE	HIG	Η	SCHOOL
	TI	RANS	CRI	PT		
REP	ORT DATE			GRAD	UAT	ION DATE
06/1	15/2015			0	1/2	2015
A A- B+ B B-	Point Table = 4.0 = 3.7 = 3.3 = 3.0 = 2.7		Pass Cred Sat:		ass Cr	
C+ C C- D+	=2.3 =2.0 =1.7 =1.3	9876	543	210	)	
D E or F	=1.0 =0.0	GI	RADUA			uirements year: 015


Fig. 2.1.2-a

Fig. 2.1.2-b

**Description**: The administrative information section contains data elements that describe information useful for time alignment of transcript data information (e.g., you have two transcripts for the same student, which one is the most current?) as well as table references for grades (the Grade Point Table).

**Notes**: There is no heading for this section. The Document Title (Washington State High School Transcript), Grade Point Table, and elements NOT USED IN G.P.A. should be found on the pre-printed form or on the forms overlay.

#### **2.1.2.1 REPORT DATE**



WASHINGTON STATE HIGH SCHOOL
TRANSCRIPT

GRADUATION DATE
06/15/2015

Grade Point Table
A = 4.0
A- = 3.7
B+ = 3.3
B- = 2.7
B+ = 2.0
C+ = 1.7
D+ = 1.3
D+ = 1.0
E or F = 0.0
E or F = 0.0

GRADUATION REQUIREMENTS YEAR:
2015

Fig. 2.1.2.1-a

Fig. 2.1.2.1-b

Data Type: Date Length: 10 Number of Lines: 1

Format: MM/DD/YYYY


**Description**: The date the transcript was generated and/or printed.

**Business Rules:** 

Notes:

Example: 10/03/2004

#### 2.1.2.2 GRADUATION DATE






Fig. 2.1.2.2-a

Fig. 2.1.2.2-b

Data Type: Date Length: 7 Number of Lines: 1

Format: MM/YYYY


**Description**: The date the student graduated, including the month and year.

**Business Rules**: Only to be printed when a student has graduated from high school; otherwise, do not print this element. Once this graduation date is printed on the transcript, there should not be additional high school credits added to this transcript record. If the student continues to take high school courses for credit, then the student is an "enrolled student" per WAC 392-121-106. A student who has "graduated" is considered an enrollment exclusion per WAC 392-121-108.

Notes:

**Example**: 06/2009

### 2.1.2.3 State Student ID (SSID)






Fig. 2.1.2.3-a

Fig. 2.1.2.3-b

Data Type: Character Length: 12 Number of Lines: 1

Format: #### ###


**Description**: The State Student ID (SSID) assigned to the student through the OSPI data reporting process.

**Business Rules:** 

Notes:

Example: 9876 543 210

### 2.1.2.4 GRADUATION REQUIREMENTS YEAR






Fig. 2.1.2.4-a

Fig. 2.1.2.4-b

Data Type: Character Length: 4 Number of Lines: 1

Format: YYYY

**Description**: The year for which the student is held accountable for meeting the requirements of graduation.

**Business Rules:** 

Notes:

Example: 2009

#### 2.1.3 SCHOOL OF RECORD Section






Fig. 2.1.3-a

Fig. 2.1.3-b

**Description**: The SCHOOL OF RECORD section contains data elements that describe contact information related to the school issuing the transcript. Must include school name, address and phone number.

Notes: The heading for this section should be found on the pre-printed form or on the forms overlay.

#### **2.1.3.1 SCHOOL NAME**






Fig. 2.1.3.1-a

Fig. 2.1.3.1-b

Data Type: Character Length: approx. 32 Number of Lines: 1

Format: X...

**Description**: The name of the school issuing the transcript.

**Business Rules:** 

Notes:

Example: Everett HS

#### 2.1.3.2 SCHOOL ADDRESS

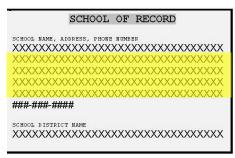




Fig. 2.1.3.2-a

Fig. 2.1.3.2-b

Data Type: Character Length: approx. 32 Number of Lines: 4

#### Format:

2.1.2.2.1 (ADDRESS LINE 1): X...

2.1.2.2.1 (ADDRESS LINE 2): X...

2.1.2.2.1 (ADDRESS LINE 3): X...

2.1.2.2.1 (ADDRESS LINE 4): X..., X... #... [City, State Zip Code(+4)]

**Description**: The address of the school issuing the transcript.

**Business Rules**: Address Line 4 can become Address Line 3 or Address Line 2 in the event that these are not used for other address data (compressing the address lines).

#### Notes:

#### Example:

\_ \_ \_

14467 WESTBROOK DRIVE

2416 COLBY AVE 123 MARINER WAY SUITE 65

EVERETT, WA 98201 PO BOX 7360 ATTN: RECORDS DEPT

EVERETT, WA 98201 EVERETT, WA 98201

#### 2.1.3.3 SCHOOL PHONE NUMBER

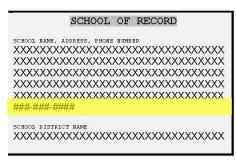




Fig. 2.1.3.3-a

Fig. 2.1.3.3-b

Data Type: Character Length: approx. 12 Number of Lines: 1

Format: X...

**Description**: The phone number of the school issuing the transcript.

**Business Rules:** 

Notes:

Example: 425-339-4400

#### 2.1.3.4 SCHOOL DISTRICT NAME






Fig. 2.1.3.4-a

Fig. 2.1.3.4-b

Data Type: Character Length: approx. 32 Number of Lines: 1

Format: X...

**Description**: The name of the school district issuing the transcript.

**Business Rules:** 

Notes:

**Example: EVERETT SCHOOL DISTRICT** 

### **2.2 Body**

The Body of the Washington State Standardized High School Transcript is composed of two sections.

The first is the SCHOOLS ATTENDED section.

This section has a heading of the following format:

```
*** SCHOOLS ATTENDED ***
```

The second is the (ACADEMIC RECORD, REPORT PERIOD AND CUMULATIVE SUMMARY, ADDITIONAL STATE REQUIREMENTS, and optional ADDITIONAL DISTRICT REQUIREMENTS) section; this section is composed of two columns.

There are several sub-sections in this section each having its own heading of the following format:

```
*...* HEADING *...*
```

Reporting period is used throughout this section and should be reported as the last month and year of the reporting period.




Fig. 2.2-a Fig. 2.2-b

#### 2.2.1 SCHOOLS ATTENDED

			*** SCHOOLS ATTENDED ***	
Fig. 2.2.1.1-	Entry MM/YYYY MM/YYYY MM/YYYY MM/YYYY MM/YYYY	Exit MM/YYYY MM/YYYY MM/YYYY MM/YYYY MM/YYYY	School XXXXXXXXXXXXXXXXXXXXXXXXXXXXXXXXXXX	City, State XXXXXXXXXXXXXXXXXXXXXXXXXXXXXXXXXXX
6	<b>-</b>		*** SCHOOLS ATTENDED ***	
	Entry 09/2011 09/2012 11/2013	Exit 06/2012 10/2014	School THOMAS JEFFERSON HS THOMAS ALVA EDISON HS EVERETT HS	City, State AUBURN, WA ALEXANDER, VA EVERETT, WA

Fig. 2.2.1.1-b

Data Type: Character Length: 24 Number of Lines: 1...

Format: \*...\* X...X \*...\*

**Description**: This section's variable data is composed of, at a minimum, one record, and is limited only by the total number of schools attended by the student.

**Business Rules**: All schools where high school credit was attempted or earned shall be listed in this section. For example, if the student attended four schools where they attempted high school credit, there would be four records in this section. This is not restricted to high schools; any school where high school credit was attempted shall be listed, including middle schools or other schools where high school level courses are offered and high school credit may be attempted.

This section should be found only on the first page of a multi-page transcript.

This section is a single column of data different from the section and subsections that follow in the body of the document. The schools attended should be listed chronologically by entry date, oldest entry date first. If a single school is attended at two different points of time, then the school will be listed here twice with the corresponding entry dates.

Notes:

Example: \*\*\* SCHOOLS ATTENDED \*\*\*

### 2.2.1.1 Entry

			*** SCHOOLS ATTENDED ***	
	Entry MMYYYY MMYYYY MMYYYY MMYYYY MMYYYY	Exit MM/YYYY MM/YYYY MM/YYYY MM/YYYY MM/YYYY	School XXXXXXXXXXXXXXXXXXXXXXXXXXXXXXXXXXX	City, State XXXXXXXXXXXXXXXXXXXXXXXXXXXXXXXXXXX
g. 2.2.1-a				
			*** SCHOOLS ATTENDED ***	
	Entry 09/2011 09/2012 11/2013	Exit 06/2012 10/2014	School THOMAS JEFFERSON HS THOMAS ALVA EDISON HS EVERETT HS	City, State AUBURN, WA ALEXANDER, VA EVERETT, WA

Fig. 2.2.1-b

Data Type: Date Length: 7 Number of Lines: 1

Format: MM/YYYY

**Description**: The date the student entered school.

**Business Rules:** 

Notes:

**Example**: 10/2004

#### 2.2.1.2 Exit

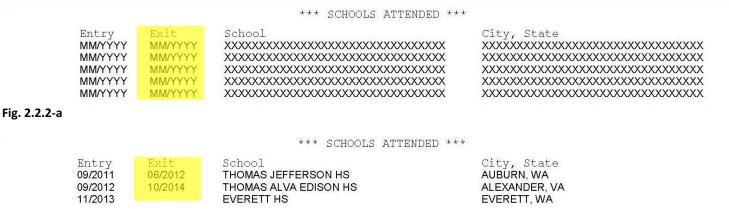


Fig. 2.2.2-b

Data Type: Date Length: 7 Number of Lines: 1

Format: MM/YYYY

**Description**: The date the student exited school.

Business Rules: If the student never exited the school leave this area of the record blank.

Notes:

**Example**: 11/2004

#### 2.2.1.3 School




Fig. 2.2.3-b

Data Type: Character Length: approx. 32 Number of Lines: 1

Format: X...

**Description**: The name of the school attended where high school credit was attempted.

**Business Rules:** 

Notes:

**Example:** EVERETT HS

### 2.2.1.4 City, State

			*** SCHOOLS ATTENDED ***	
ММ ММ ММ	try MYYYY MYYYY MYYYY MYYYY MYYYY	Exit MM/YYYY MM/YYYY MM/YYYY MM/YYYY	School XXXXXXXXXXXXXXXXXXXXXXXXXXXXXXXXXXX	City, State XXXXXXXXXXXXXXXXXXXXXXXXXXXXXXXXXXX
g. 2.2.1.4-a				
			*** SCHOOLS ATTENDED ***	
34556500		Exit 06/2012 10/2014	School THOMAS JEFFERSON HS THOMAS ALVA EDISON HS EVERETT HS	City, State AUBURN, WA ALEXANDER, VA EVERETT, WA

Fig. 2.2.1.4-b

Data Type: Character Length: approx. 32 Number of Lines: 1

Format: X..., X...

**Description**: The city and state of the school attended where high school credit was attempted.

**Business Rules:** 

Notes:

Example: EVERETT, WA

#### 2.2.2 COURSE DESIGNATION KEY

Fig. 2.2.2

Data Type: Character Length: approx. 106 Number of Lines: 3

#### Format:

```
Heading: *...* X...X *...*

Data: X = X... X = X...
```

**Description**: The list of course designations is comprised of a code-to-description key for the course designation codes that are used for courses in the ACADEMIC RECORD sub-section. Course designations are used in the 'Course Dsg' column of the ACADEMIC RECORD sub-section.

#### **Business Rules:**

Courses that are listed as **Advanced Placement (A)** cannot also be any of the following types of courses because of proprietary rights, funding, and other participation requirements.

- Cambridge Program (K)
- College in the High School (C)
- International Baccalaureate (I)
- Local Competency Test (L)
- National Competency Test (N)
- Running Start (R)
- Non-Instructional (Z)

Courses that are listed as **Cambridge Program (K)** cannot also be any of the following types of courses because of proprietary rights, funding, and other participation requirements.

- Advanced Placement (A)
- College in the High School (C)
- International Baccalaureate (I)
- Local Competency Test (L)
- National Competency Test (N)
- Running Start (R)
- Non-Instructional (Z)

Courses that are listed as **College in the High School (C)** cannot also be any of the following types of courses because of proprietary rights, funding, and other participation requirements.

- Advanced Placement (A)
- Cambridge Program (K)
- International Baccalaureate (I)
- Local Competency Test (L)
- National Competency Test (N)
- Running Start (R)
- Tech Prep (T)
- Non-Instructional (Z)

Courses that are listed as **International Baccalaureate (I)** cannot also be any of the following types of courses because of proprietary rights, funding, and other participation requirements.

- Advanced Placement (A)
- Cambridge Program (K)
- College in the High School (C)
- Local Competency Test (L)
- National Competency Test (N)
- Running Start (R)
- Non-Instructional (Z)

Courses that are listed as **Local Competency Test (L)** cannot also be any of the following types of courses because of proprietary rights, funding, and other participation requirements.

- Advanced Placement (A)
- Cambridge Program (K)
- College in the High School (C)
- International Baccalaureate (I)
- National Competency Test (N)
- Running Start (R)
- Tech Prep (T)

Courses that are listed as **National Competency Test (N)** cannot also be any of the following types of courses because of proprietary rights, funding, and other participation requirements.

- Advanced Placement (A)
- Cambridge Program (K)
- College in the High School (C)
- International Baccalaureate (I)

- Local Competency Test (L)
- Running Start (R)
- Tech Prep (T)

Courses that are listed as **Running Start (R)** cannot also be any of the following types of courses because of proprietary rights, funding, and other participation requirements.

- Advanced Placement (A)
- Cambridge Program (K)
- College in the High School (C)
- International Baccalaureate (I)
- Local Competency Test (L)
- National Competency Test (N)
- Tech Prep (T)
- Non-Instructional (Z)

Courses that are listed as **Tech Prep (T)** cannot also be any of the following types of courses because of proprietary rights, funding, and other participation requirements.

- Cambridge Program (K)
- College in the High School (C)
- International Baccalaureate (I)
- Local Competency Test (L)
- National Competency Test (N)
- Running Start (R)
- Non-Instructional (Z)

Courses that are listed as **Non-Instructional (Z)** cannot also be any of the following types of courses because of proprietary rights, funding, and other participation requirements.

- Advanced Placement (A)
- Cambridge Program (K)
- College in the High School (C)
- International Baccalaureate (I)
- Running Start (R)
- Science Lab (S)
- Tech Prep (T)

**Notes**: The following additional values may be used beginning in the 2012-2013 school year:

• L = Local Comp Test

- N = National Comp Test
- Q = Quantitative
- S = Science Lab

The following value may be used beginning in the 2015-2016 school year:

Z = Non-Instructional

The Cambridge Program (K) includes the following international curriculum/assessment programs of study offered by University of Cambridge:

- General Certificate of Education (GCE) Advanced (A) and Advanced Subsidiary (AS) level courses
- International General Certificate of Secondary Education (IGCSE) level courses

AP and IB courses must include the official AP or IB course title or abbreviation. This allows receiving institutions to determine the specific AP or IB course. If districts wish to also display their chosen course title, the district may include the official AP or IB course title/abbreviation in brackets either before or after the district course title. For more information on approved and acceptable official AP course title abbreviations, go to <u>AP Courses and Exams</u>. Approved IB course titles are available in Appendix Q of the CEDARS Manual.

#### **Example:**

*******	****** COURSE DESIGNAT	ΓΙΟΝ ΚΕΥ **********	******
A = Advanced Placement	I = Intl Baccalaureate	Q = Quantitative	Z Non-Instructional
B = CADR	K = Cambridge Program	R = Running Start	
C = College in the HS	L = Local Comp Test	S = Science Lab	
H = Honors Option	N = National Comp Test	T = Tech Prep	

#### 2.2.3 ACADEMIC RECORD

F:- 1	2.2.3-	_					Eia	2.2.3	h				
#####	XXXXXX	XXXXXXXXXXXXXXXXXXXXX	XX±	#.##	#.##	XXXXXX	02052	MAT100	ALEGBRA	В	0.50	0.50	В
#####		XXXXXXXXXXXXXXXXXXXXX				XXXXXX	06101	SPN100	SPANISH 1	B+	0.50	0.50	В
#####		XXXXXXXXXXXXXXXXXXXXXXXXXXXXXXXXXXXXXXX				XXXXXX	08009	PED121	WT TRAIN 1	A	0.50	0.50	
#####		XXXXXXXXXXXXXXXXXXXXXXXXXXXXXXXXXXXXXXX				XXXXXX	03001	SCN161	EARTH/PHYSICAL SCI	D	0.00	0.00	В
######	XXXXXX	XXXXXXXXXXXXXXXXXXXXXXXXXXXXXXXXXXXXXXX	XX±	#.##	#.##	XXXXXX	10001	BUS610	TECH LITERACY	A	0.50	0.50	
#####		XXXXXXXXXXXXXXXXXXXXX				XXXXXX	01001	ENG900	9 ENGLISH	A	0.50	0.50	В
#####		xxxxxxxxxxxxxxxxx							MO/YR: 01/2012	GRD	LEV:	: 09	
#####		XXXXXXXXXXXXXXXXXXXXXXXXXXXXXXXXXXXXXXX	XX±	#.##	#.##	XXXXXX	Crs Code	Course	Description		Earn		
		MO/YR: MM/YYYY	GRD	LEV	: ##		State			Ltr	Cred	Cred	Cours
State Crs Code					Cred Attp	Course Dsg	**	*****	******		****	+++	+ ACAI

Data Type: Character Length: approx. 105 Number of Lines: 1

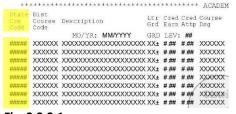
Format: \*...\* X...X \*...\*

**Description**: The student's academic history for all high school level courses attempted. This section includes all courses in which high school credit was attempted. Courses from which students have withdrawn must be reported as well as completed courses.

**Business Rules**: This sub-section is grouped by reporting period, oldest reporting period first, where reporting period is reported as the last month and year of the reporting period. For example, if a school is using semesters for their reporting period there would be two groups of records per year for the regular school year (this would not include a summer school reporting period). Each group would have an associated month and year for each semester with the grade level the student was assigned at the time of the reporting period. Each group would be followed by the course information pertinent to that group's records.

Notes:	
Example:	
****** ACADEMIC RECORD ******	*********

### 2.2.3.1 State Crs Code



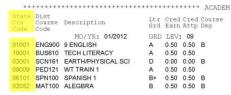


Fig. 2.2.3.1-a

Fig. 2.2.3.1-b

Data Type: Character Length: 5 Number of Lines: 1

Format: #####

**Description**: The state course code for the course in which credit was attempted.

Business Rules: The state course code must be included for transfer courses if it can be determined.

Notes:

**Example**: 02071

#### 2.2.3.2 Dist Course Code






Fig. 2.2.3.2-a

Fig. 2.2.3.2-b

Data Type: Character Length: 6(...) Number of Lines: 1

Format: XXXXXX


**Description**: The district course code for the course in which credit was attempted.

#### **Business Rules:**

**Notes**: If your particular student information system uses more than 6 characters for course codes then you will need to shorten the course descriptions (see next data element) to allow room to display the longer course codes. The number of characters by which the course code exceeds the length of 6 is the number of characters that the description will need to be shortened.

Example: ENG202

### 2.2.3.3 Description



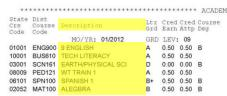


Fig. 2.2.3.3-a

Fig. 2.2.3.3-b

Data Type: Character Length: 20 Number of Lines: 1

**Description**: The district course description for the course in which credit was attempted.

#### **Business Rules:**

**Notes**: If the previous data element, Dist Course Code, is longer than 6 characters, this element, Description, will need to be adjusted (shortened) to accommodate the additional space needed for the Dist Course Code element.

If additional room is needed for the Description, the Description may be continued on the line below as long as it is in the same placement/column as the first line. Although this will make the transcript longer, this will maintain the standard format of the transcript.

AP and IB courses must include the official AP or IB course title or abbreviation. This allows receiving institutions to determine the specific AP or IB course. If districts wish to also display their chosen course title, the district may include the official AP or IB course title/abbreviation in brackets either before or after the district course title. For more information on approved and acceptable official AP course title abbreviations, go to AP Courses and Exams. Approved AP and IB course titles are available in Appendix Q of the CEDARS Manual.

**Example:** ENGLISH 4

### 2.2.3.4 Ltr Grd



Data Type: Character Length: 2 Number of Lines: 1

Format: X± or XX

**Description**: The letter grade for the course in which credit was attempted.

#### **Business Rules:**

#### Allowable Values:

Α	Р	(Pass)
A-	N	(No Pass)
B+	CR	(Credit)
В	NC	(No Credit)
B-	S	(Satisfactory)
C+	U	(Unsatisfactory)
С	W	(Withdraw)
C-		
D+		
D		
E		
F		

Notes: Please see WAC 392-415-050 for more information.

Example: A-

#### 2.2.3.5 Cred Earn



Fig. 2.2.3.5-a

Data Type: Decimal Length: 3,2 Number of Lines: 1

Format: #.##


**Description**: The credits earned for the course in which credit was attempted.

Business Rules: All courses where the letter grade is from the GRADE POINT TABLE shall be included in the calculation of the GPA except if the student has retaken the course for grade improvement. In this case, the replaced course will have 0.00 Credit Earn, the grade may or may not be a passing grade (e.g., 'D'), and that course will not be included in the calculation. Courses with grades found in the NOT TO BE USED IN GPA table may have credits earned, but are not included in the GPA calculation.

Notes:

**Example**: .50 or 1.00

## 2.2.3.6 Cred Attp



| State | Dist | Cred |

Fig. 2.2.3.6-a

Fig. 2.2.3.6-b

Data Type: Decimal Length: 3,2 Number of Lines: 1

Format: #.##

**Description**: The credits attempted for the course in which credit was attempted.

**Business Rules**: All courses in which the letter grade is from the GRADE POINT TABLE and the value of 'Cred Attp' is greater than 0.00 shall be included in the calculation of the GPA. If a course was retaken for grade improvement then the replaced course(s) will not be included in the GPA calculation and the credits attempted will be reported as 0.00 on the transcript.

**Notes**: Counting the credits for previous attempts at a course for letter grade improvement where the letter grade is from the GRADE POINT TABLE is allowable as long as these letter grades are factored into the GPA calculation and the credits attempted for the previous course is reported as greater than 0.00.

**Example**: .50 or 1.00

## **2.2.3.7 Course Dsg**





Fig. 2.2.3.7-a

Fig. 2.2.3.7-b

Data Type: Character Length: 6 Number of Lines: 1

Format: X...

**Description**: The course designation code for the course in which credit was attempted.

**Business Rules**: Beginning with the graduating class of 2006 each course in which a course designation code is applicable shall have the appropriate course designation code associated with the course.

#### Allowable Values:

- A (Advanced Placement)
- B (CADR)
- C (College in the HS)
- H (Honors Option)
- I (Intl Baccalaureate)
- K (Cambridge Program)
- L (Local Comp Test)
- N (National Comp Test)
- Q (Quantitative)
- R (Running Start)
- S (Science Lab)
- T (Tech Prep)
- Z (Non-Instructional)

Notes: Helpful resources: Washington Student Achievement Council

Example: T

## 2.2.3.8 MO/YR



Fig. 2.2.3.8-a

Fig. 2.2.3.8-b

Data Type: Date Length: 7 Number of Lines: 1

Format: MM/YYYY


**Description**: The reporting period, reported as the last month and year of the reporting period.

**Business Rules:** 

Notes:

**Example**: 03/1998

#### 2.2.3.9 GRD LEV



\*\*\*\*\*\*\* ACADEM State Dist Crs Course Description Code Code 

Fig. 2.2.3.9-a

Fig. 2.2.3.9-b

Data Type: Character Length: 2 Number of Lines: 1

Format: XX

**Description**: The student's grade level during the reporting period.

**Business Rules:** 

Allowable Values:

PK

Κ

01

02

03

04

05

06

07

80

09

10

11 12

Notes:

Example: 09

#### 2.2.4 REPORT PERIOD AND CUMULATIVE SUMMARY

**	* # * * *	REPORT	PERIOD	AND	CUMULAT	IVE SI	JMMARY	*****								
	Grd		Cred	Crec	d GPA	GPA	GPA		******	REPORT	PERIOD	AND	CUMULAT	IVE S	SUMMARY	*****
,	/ Lev	Mo/Yr	Earn	Attr	Earn	Attp	Pts	GPA	Grd		Cred	Cred	GPA	GPA	GPA	
/	##	MM/YYYY	#.##	#.##	# #.##	#.##	###.##	#.###	Lev	Mo/Yr	Earn	Attp	Earn	Attp	Pts	GPA
	##	MM/YYYY		#.##		#.##	###.##	#.###	09	01/2012	2.50	2.50	2.50	2.50	9.50	3.800
	##	MM/YYYY	#.##	#.##	# #.##	#.##	###.##	#.###	09	06/2012	2.50	2.50	2.50	2.50	9.50	3.800
	##	MM/YYYY	#.##	#.##	#.##	#.##	###.##	#.###	10	01/2013	3.00	3.00	3.00	3.00	11.55	3.850
	##	MM/YYYY	#.##	#.##	#.##	#.##	###.##	#.###	10	06/2013	3.00	3.00	3.00	3.00	11.50	3.833
	##	MM/YYYY	#.##	#.##		#.##	###.##	#.###	11	01/2014	2.50	2.50	2.50	2.50	9.55	3.820
	##	MM/YYYY	#.##	#.##	# #.##	#.##	###.##	#.###	11	06/2014	2.50	2.50	2.50	2.50	9.35	3.740
	##	MM/YYYY	#.##	#.##	#.##	#.##	###.##	#.###	12	10/2014	0.00	0.00	0.00	0.00	0.00	0.000
	##	MM/YYYY	#.##	#.##	# #.##	#.##	###.##	#.###	12	01/2015	3.00	3.00	2.50	2.50	9.85	3.940
	Cumu	lative:	##.##	##.##	# ##.##	##.##	###.##	#.###	Cumu	lative:	19.00	19.00	18.50	18.50	70.80	3.827

Fig. 2.2.4-a

Data Type: Character Length: 52 Number of Lines: 1

Format: \*...\* X...X \*...\*

**Description**: This subsection is a summarization of the detail found in the academic record subsection.

Fig. 2.2.4-b

**Business Rules**: Each reporting period found in the detail of the academic record subsection will be represented by one record here for each reporting period, ordered in the same fashion as the academic record (grouped by reporting period, oldest reporting period first), where reporting period is reported as the last month.

Notes:

**Example**: \*\*\*\*\* REPORT PERIOD AND CUMULATIVE SUMMARY \*\*\*\*\*\*

### 2.2.4.1 Grd Lev

**	*****	REPORT	PERIOD	AND C	TA.TIMIT	TVF S	UMMARY	*****									
	Grd	INDI OINI	Cred	Cred	GPA	GPA	GPA		****	**	REPORT	PERIOD	AND (	CUMULAT	IVE S	SUMMARY	*****
	/ Lev	Mo/Yr	Earn	Attp	Earn	Attp	Pts	GPA	Gi	rd		Cred	Cred	GPA	GPA	GPA	
	##	MM/YYYY	#.##	#.##	#.##	#.##	###.##	#.###	Le	ev	Mo/Yr	Earn	Attp	Earn	Attp	Pts	GPA
	##	MM/YYYY	#.##	#.##	#.##	#.##	###.##	#.###	09	)	01/2012	2.50	2.50	2.50	2.50	9.50	3.800
	##	MM/YYYY	#.##	#.##	#.##	#.##	###.##	#.###	09	)	06/2012	2.50	2.50	2.50	2.50	9.50	3.800
	##	MM/YYYY	#.##	#.##	#.##	#.##	###.##	#.###	10	)	01/2013	3.00	3.00	3.00	3.00	11.55	3.850
	##	MM/YYYY	#.##	#.##	#.##	#.##	###.##	#.###	10	)	06/2013	3.00	3.00	3.00	3.00	11.50	3.833
	##	MM/YYYY	#.##	#.##	#.##	#.##	###.##	#.###	11		01/2014	2.50	2.50	2.50	2.50	9.55	3.820
	##	MM/YYYY	#.##	#.##	#.##	#.##	###.##	#.###	11		06/2014	2.50	2.50	2.50	2.50	9.35	3.740
	##	MM/YYYY	#.##	#.##	#.##	#.##	###.##	#.###	12	2	10/2014	0.00	0.00	0.00	0.00	0.00	0.000
	##	MM/YYYY	#.##	#.##	#.##	#.##	###.##	#.###	12	2	01/2015	3.00	3.00	2.50	2.50	9.85	3.940
	Cumu	lative:	##.##	##.##	##.##	##.##	###.##	#.###	Cı	ımu.	lative:	19.00	19.00	18.50	18.50	70.80	3.827
Fig	g. 2.2	.4.1-a							Fig.	2.2	.4.1-b						

Data Type: Character Length: 2 Number of Lines: 1

Format: XX

**Description**: The student's grade level during the reporting period.

**Business Rules:** 

Allowable Values:

PΚ

K 01

02

03

04

05

06

07

--

08 09

10

11

12

Notes:

Example: 09

## 2.2.4.2 Mo/Yr

****	REPORT	PERIOD	AND C	UMULAT	IVE S	UMMARY	*****								
Grd		Cred	Cred	GPA	GPA	GPA		******	REPORT	PERIOD	AND C	UMULAT	IVE S	SUMMARY	****
Lev	Mo/Yr	Earn	Attp	Earn	Attp	Pts	GPA	Grd		Cred	Cred	GPA	GPA	GPA	
/ ##	MM/YYYY	#.##	#.##	#.##		###.##	#.###	Lev	Mo/Yr	Earn	Attp	Earn	Attp	Pts	GPA
##	MM/YYYY	#.##	#.##	#.##	#.##	###.##	#.###	09	01/2012	2.50	2.50	2.50	2.50	9.50	3.800
##	MM/YYYY	#.##	#.##	#.##		###.##	#.###	09	06/2012	2.50	2.50	2.50	2.50	9.50	3.800
##	MM/YYYY	#.##	#.##	#.##			#.###	10	01/2013	3.00	3.00	3.00	3.00	11.55	3.850
##	MM/YYYY	#.##	#.##	#.##	#.##	###.##	#.###	10	06/2013	3.00	3.00	3.00	3.00	11.50	3.833
##	MM/YYYY	#.##	#.##	#.##		###.##	#.###	11	01/2014	2.50	2.50	2.50	2.50	9.55	3.820
##	MM/YYYY	#.##	#.##	#.##		###.##	#.###	11	06/2014	2.50	2.50	2.50	2.50	9.35	3.740
##	MM/YYYY	#.##	#.##	#.##			#.###	12	10/2014	0.00	0.00	0.00	0.00	0.00	0.000
##	MM/YYYY	#.##	#.##	#.##		###.##	#.###	12	01/2015	3.00	3.00	2.50	2.50	9.85	3.940
Cumi	ılative:	##.##	##.##	##.##	##.##	###.##	#.###	Cumu	lative:	19.00	19.00	18.50	18.50	70.80	3.827
Fig. 2.2	2.4.2-a							Fig. 2.2	2.4.2-b						

Data Type: Date Length: 7 Number of Lines: 1

Format: MM/YYYY

**Description**: The last month and year of the reporting period.

**Business Rules:** 

Notes:

**Example**: 01/2013

### 2.2.4.3 Cred Earn

* *	* # * * *	REPORT	PERIOD	AND C	CUMULAT	IVE S	UMMARY	*****								
	Grd		Cred	Cred	GPA	GPA	GPA		*****	REPORT	PERIOD	AND C	CUMULAT	IVE S	SUMMARY	*****
	/ Lev	Mo/Yr	Earn	Attp	Earn	Attp	Pts	GPA	Grd		Cred	Cred	GPA	GPA	GPA	
/	##	MM/YYYY	#.##	#.##	#.##	#.##	###.##	#.###	Lev	Mo/Yr	Earn	Attp	Earn	Attp	Pts	GPA
	##	MM/YYYY	#.##	#.##	#.##	#.##	###.##	#.###	09	01/2012	2.50	2.50	2.50	2.50	9.50	3.800
	##	MM/YYYY	#.##	#.##	#.##	#.##	###.##	#.###	09	06/2012	2.50	2.50	2.50	2.50	9.50	3.800
	##	MM/YYYY	#.##	#.##	#.##	#.##	###.##	#.###	10	01/2013	3.00	3.00	3.00	3.00	11.55	3.850
	##	MM/YYYY	#.##	#.##	#.##	#.##	###.##	#.###	10	06/2013	3.00	3.00	3.00	3.00	11.50	3.833
	##	MM/YYYY	#.##	#.##	#.##	#.##	###.##	#.###	11	01/2014	2.50	2.50	2.50	2.50	9.55	3.820
	##	MM/YYYY	#.##	#.##	#.##	#.##	###.##	#.###	11	06/2014	2.50	2.50	2.50	2.50	9.35	3.740
	##	MM/YYYY	#.##	#.##	#.##	#.##	###.##	#.###	12	10/2014	0.00	0.00	0.00	0.00	0.00	0.000
	##	MM/YYYY	#.##	#.##	#.##	#.##	###.##	#.###	12	01/2015	3.00	3.00	2.50	2.50	9.85	3.940
	Cumu	lative:	##.##	##.##	##.##	##.##	###.##	#.###	Cumu	lative:	19.00	19.00	18.50	18.50	70.80	3.827

Fig. 2.2.4.3-a

Fig. 2.2.4.3-b

Data Type: Decimal Length: 3,2 Number of Lines: 1

Format: #.##

**Description**: The total credits earned for the reporting period.

**Business Rules:** 

Notes:

**Example**: 0.50 + 0.50 + 0.50 + 0.50 + 0.50 + 0.50 = 3.00

## 2.2.4.4 Cred Attp

* * *	1 * * *	REPORT		1000			OLIUMKI	*****								
	Grd		Cred	Crec	GPA	GPA	GPA		*****	REPORT	PERIOD	AND (	CUMULAT	IVE S	SUMMARY	****
/	Lev	Mo/Yr	Earn	Attp	Earn	Attp	Pts	GPA	Grd		Cred	Cred	GPA	GPA	GPA	
	##	MM/YYYY	#.##	#.##	#.##	#.##	###.##	#.###	Lev	Mo/Yr	Earn	Attp	Earn	Attp	Pts	GPA
	##	MM/YYYY	#.##	#.##	#.##	#.##	###.##	#.###	09	01/2012	2.50	2.50	2.50	2.50	9.50	3.800
	##	MM/YYYY	#.##	#.##	#.##	#.##	###.##	#.###	09	06/2012	2.50	2.50	2.50	2.50	9.50	3.800
	##	MM/YYYY	#.##	#.##	#.##	#.##	###.##	#.###	10	01/2013	3.00	3.00	3.00	3.00	11.55	3.850
	##	MM/YYYY	#.##	#.##	#.##	#.##	###.##	#.###	10	06/2013	3.00	3.00	3.00	3.00	11.50	3.833
	##	MM/YYYY	#.##	#.##	#.##	#.##	###.##	#.###	11	01/2014	2.50	2.50	2.50	2.50	9.55	3.820
	##	MM/YYYY	#.##	#.##	#.##	#.##	###.##	#.###	11	06/2014	2.50	2.50	2.50	2.50	9.35	3.740
	##	MM/YYYY	#.##	#.##	#.##	#.##	###.##	#.###	12	10/2014	0.00	0.00	0.00	0.00	0.00	0.000
	##	MM/YYYY	#.##	#.##	#.##	#.##	###.##	#.###	12	01/2015	3.00	3.00	2.50	2.50	9.85	3.940
	Cumu	lative:	##.##	##.##	##.##	##.##	###.##	#.###	Cumu	lative:	19.00	19.00	18.50	18.50	70.80	3.827

Fig. 2.2.4.4-a

Fig. 2.2.4.4-b

Data Type: Decimal Length: 3,2 Number of Lines: 1

Format: #.##

**Description**: The total credits attempted for the reporting period.

**Business Rules:** 

Notes:

**Example**: 0.50 + 0.50 + 0.50 + 0.50 + 0.50 + 0.50 = 3.00

### 2.2.4.5 GPA Earn

****	REPORT	PERIOD	AND C	UMULAT	IVE S	UMMARY	*****								
Grd		Cred	Cred	GPA	GPA	GPA		+/++++	REPORT	PERIOD	AND	CUMULAT	IVE S	UMMARY	*****
/ Lev		Earn	Attp		Attp	Pts	GPA	Grd		Cred	Cred	GPA	GPA	GPA	
/ ##	MM/YYYY	#.##	#.##		#.##	###.##	#.###	Lev	Mo/Yr	Earn	Attp	Earn	Attp	Pts	GPA
##	MM/YYYY	#.##	#.##				#.###	09	01/2012	2.50	2.50	2.50	2.50	9.50	3.800
##	MM/YYYY	#.##	#.##				#.###	09	06/2012	2.50	2.50	2.50	2.50	9.50	3.800
##	MM/YYYY		#.##			###.##	#.###	10	01/2013	3.00	3.00	3.00	3.00	11.55	3.850
##	MM/YYYY	#.##	#.##			###.##	#.###	10	06/2013	3.00	3.00	3.00	3.00	11.50	3.833
##	MM/YYYY		#.##			###.##	#.###	11	01/2014	2.50	2.50	2.50	2.50	9.55	3.820
##	MM/YYYY	#.##	#.##	#.##	#.##	###.##	#.###	11	06/2014	2.50	2.50	2.50	2.50	9.35	3.740
##	MM/YYYY	#.##	#.##	#.##	#.##	###.##	#.###	12	10/2014	0.00	0.00	0.00	0.00	0.00	0.000
##	MM/YYYY	#.##	#.##	#.##	#.##	###.##	#.###	12	01/2015	3.00	3.00	2.50	2.50	9.85	3.940
Cum	ulative:	##.##	##.##	##.##	##.##	###.##	#.###	Cum	ılative:	19.00	19.00	18.50	18.50	70.80	3.827
Fig. 2.2	2.4.5-a							Fig. 2.	2.4.5-b						

Data Type: Decimal Length: 3,2 Number of Lines: 1

Format: #.##

**Description**: The total GPA credits earned for the reporting period.

Business Rules: Only courses for which the grade is included in the grade point table and is part of the GPA calculation for the reporting period shall be included in this total. Exclude courses with non-numerical marks/grades such as P/N, CR/NC, S/U, and W.

Notes: For example, if a student completed six .5 credit classes (earned 3.0 credits) in this reporting period, but one class the student earned a 'P' (pass) grade, the GPA Credits Earned would be 2.5 (5 x .5) since the class where a 'P' was earned is not part of GPA calculations.

**Example**: 0.50 + 0.50 + 0.50 + 0.50 + 0.50 = **2.50** 

### 2.2.4.6 GPA Attp

**	* * * * *	* REPORT	PERIOD	AND C	UMULAT	IVE S	UMMARY	*****								
	Grd	(-1	Cred	Cred	GPA	GPA	GPA		*****	REPORT	PERIOD	AND O	CUMULAT	IVE SU	JMMARY	*****
	/ Lev	Mo/Yr	Earn	Attp	Earn	Attp	Pts	GPA	Grd		Cred	Cred	GPA	GPA	GPA	
/	##	MM/YYYY	#.##	#.##	#.##	#.##	###.##	#.###	Lev	Mo/Yr	Earn	Attp	Earn	Attp	Pts	GPA
	##	MM/YYYY	#.##	#.##	#.##	#.##	###.##	#.###	09	01/2012	2.50	2.50	2.50	2.50	9.50	3.800
	##	MM/YYYY	#.##	#.##	#.##	#.##	###.##	#.###	09	06/2012	2.50	2.50	2.50	2.50	9.50	3.800
	##	MM/YYYY	#.##	#.##	#.##	#.##	###.##	#.###	10	01/2013	3.00	3.00	3.00	3.00	11.55	3.850
	##	MM/YYYY	#.##	#.##	#.##	#.##	###.##	#.###	10	06/2013	3.00	3.00	3.00	3.00	11.50	3.833
	##	MM/YYYY	#.##	#.##	#.##	#.##	###.##	#.###	11	01/2014	2.50	2.50	2.50	2.50	9.55	3.820
	##	MM/YYYY	#.##	#.##	#.##	#.##	###.##	#.###	11	06/2014	2.50	2.50	2.50	2.50	9.35	3.740
	##	MM/YYYY	#.##	#.##	#.##	#.##	###.##	#.###	12	10/2014	0.00	0.00	0.00	0.00	0.00	0.000
	##	MM/YYYY	#.##	#.##	#.##	#.##	###.##	#.###	12	01/2015	3.00	3.00	2.50	2.50	9.85	3.940
	Cum	ulative:	##.##	##.##	##.##	##.##	###.##	#.###	Cum	ulative:	19.00	19.00	18.50	18.50	70.80	3.827
Fi	g. <b>2</b> .2	2.4.6-a							Fig. 2.	2.4.6-b						

Data Type: Decimal Length: 3,2 Number of Lines: 1

Format: #.##

**Description**: The total GPA credits attempted for the reporting period.

**Business Rules**: Only courses for which the grade is included in the grade point table and is part of the GPA calculation for the reporting period shall be included in this total. Exclude courses with non-numerical marks/grades such as P/N, CR/NC, S/U, and W.

**Notes**: For example, if a student attempted six .5 credit classes (attempted 3.0 credits) in this reporting period, but one class the student is a 'P' (pass) grade, the **GPA Credits Attempted** would be 2.5 (5 x .5) since the class where a 'P' could be earned is not part of GPA calculations.

**Example**: 0.50 + 0.50 + 0.50 + 0.50 + 0.50 = 2.50

#### 2.2.4.7 GPA Pts

***	# * * *	REPORT	PERIOD	AND 0	CUMULAT	IVE S	UMMARY	*****								
	Grd		Cred	Cred	GPA	GPA	GPA		******	REPORT	PERIOD	AND 0	CUMULAT	IVE S	SUMMARY	*****
/	Lev	Mo/Yr	Earn	Attp	Earn	Attp	Pts	GPA	Grd		Cred	Cred	GPA	GPA	GPA	
	##	MM/YYYY		#.##		#.##		#.###	Lev	Mo/Yr	Earn	Attp	Earn	Attp	Pts	GPA
	##	MM/YYYY		#.##		#.##	###.##	#.###	09	01/2012	2.50	2.50	2.50	2.50	9.50	3.800
	##	MM/YYYY	#.##	#.##	#.##	#.##	###.##	#.###	09	06/2012	2.50	2.50	2.50	2.50	9.50	3.800
	##	MM/YYYY	#.##	#.##	#.##	#.##	###.##	#.###	10	01/2013	3.00	3.00	3.00	3.00	11.55	3.850
	##	MM/YYYY	#.##	#.##	#.##	#.##	###.##	#.###	10	06/2013	3.00	3.00	3.00	3.00	11.50	3.833
	##	MM/YYYY		#.##	#.##	#.##	###.##	#.###	11	01/2014	2.50	2.50	2.50	2.50	9.55	3.820
	##	MM/YYYY	#.##	#.##	#.##	#.##	###.##	#.###	11	06/2014	2.50	2.50	2.50	2.50	9.35	3.740
	##	MM/YYYY	#.##	#.##	#.##	#.##	###.##	#.###	12	10/2014	0.00	0.00	0.00	0.00	0.00	0.000
	##	MM/YYYY	#.##	#.##	#.##	#.##	###.##	#.###	12	01/2015	3.00	3.00	2.50	2.50	9.85	3.940
	Cumu	lative:	##.##	##.##	##.##	##.##	###.##	#.###	Cumu	lative:	19.00	19.00	18.50	18.50	70.80	3.827

Fig. 2.2.4.7-a Fig. 2.2.4.7-b

Data Type: Decimal Length: 5,2 Number of Lines: 1

Format: ###.##

**Description**: The total GPA points for the reporting period.

**Business Rules**: Courses that have marks that are not included in the grade point table (e.g., the mark of 'P' – pass) shall be excluded from this data element and the GPA calculations. Exclude courses with non-numerical marks/grades such as P/N, CR/NC, S/U, and W. Courses with letter grades that have been replaced because the student retook the course for the purposes of grade improvement shall be excluded from this data element and the GPA calculations.

Multiply the numerical value (Grade Reporting and Calculation Scale) of each letter grade earned by the number of credits attempted for the course. Then sum.

Total Sum of each (Letter Grade Point x Credits Attempted)

**Notes**: If a student attempted six .5 credit classes in a reporting period, one of the classes was retaken later, and in another class a 'P' (pass) grade was received, only four of the courses would be included.

### **Grade Reporting and Calculation System**

(a)	Α	=	4.0
(b)	A-	=	3.7
(c)	B+	=	3.3
(d)	В	=	3.0
(e)	B-	=	2.7
(f)	C+	=	2.3
(g)	С	=	2.0
(h)	C-	=	1.7
(i)	D+	=	1.3
(j)	D	=	1.0
(k)	E or F	=	0.0

Course	Mark	Credits Earned	Credits Attempted	GPA Credits Earned	GPA Credits Attempted	Mark grade points	<b>GPA Pts</b> (Mark gr. points x GPA cr. attempted)	Included in GPA?
1	Α	0.5	0.5	0.5	0.5	2.0	1.0	Yes
2	В	0.5	0.5	0.5	0.5	1.5	0.75	Yes
3	C-	0.5	0.5	0.5	0.5	1.7	0.85	Yes
4	D+	0.5	0.5	0.5	0.5	1.3	0.65	Yes
5	F	0.0	0.0	N/A	N/A	N/A	N/A	No
6	Р	0.5	0.5	N/A	N/A	N/A	N/A	No
Total		2.5	2.5	2.0	2.0		3.25	

Please see WAC 392-415-055 and 392-415-050 for more information.

**Example**:  $(2.0 \times 0.50) + (1.5 \times 0.50) + (1.7 \times 0.50) + (1.3 \times 0.50) = 3.25$ 

#### 2.2.4.8 GPA

****	REPORT	PERIOD	AND (	CUMULAT	IVE S	UMMARY	*****								
Grd		Cred	Cred	GPA	GPA	GPA		*****	REPORT	PERIOD	AND I	CUMULAT	IVE :	SUMMARY	*****
/ Lev	Mo/Yr	Earn	Attp	Earn	Attp	Pts	GPA	Grd		Cred	Cred	GPA.	GPA	A GPA	
/ ##	MM/YYYY	#.##	#.##	#.##	#.##	###.##	#.###	Lev	Mo/Yr	Earn	Attp	Earn	Attr	Pts	GPA
##	MM/YYYY	#.##	#.##	#.##	#.##	###.##	#.###	09	01/2012	2.50	2.50	2.50	2.50	9.50	3.800
##	MM/YYYY	#.##	#.##	#.##	#.##	###.##	#.###	09	06/2012	2.50	2.50	2.50	2.50	9.50	3.800
##	MM/YYYY	#.##	#.##	#.##	#.##	###.##	#.###	10	01/2013	3.00	3.00	3.00	3.00	11.55	3.850
##	MM/YYYY	#.##	#.##	#.##	#.##	###.##	#.###	10	06/2013	3.00	3.00	3.00	3.00	11.50	3.833
##	MM/YYYY	#.##	#.##	#.##	#.##	###.##	#.###	11	01/2014	2.50	2.50	2.50	2.50	9.55	3.820
##	MM/YYYY	#.##	#.##	#.##	#.##	###.##	#.###	11	06/2014	2.50	2.50	2.50	2.50	9.35	3.740
##	MM/YYYY	#.##	#.##	#.##	#.##	###.##	#.###	12	10/2014	0.00	0.00	0.00	0.00	0.00	0.000
##	MM/YYYY	#.##	#.##	#.##	#.##	###.##	#.###	12	01/2015	3.00	3.00	2.50	2.50	9.85	3.940
Cumu	ılative:	##.##	##.##	##.##	##.##	###.##	#.###	Cumi	ılative:	19.00	19.00	18.50	18.50	70.80	3.827
Fig. 2.2	2.4.8-a							Fig. 2.	2.4.8-b						

Data Type: Decimal Length: 4,3 Number of Lines: 1

Format: #.###

**Description**: The GPA for the reporting period.

Business Rules: Divide GPA Points by the GPA Credits Attempted and round to the third decimal place.

#### **GPA points / GPA Credits Attempted**

Notes: Please see WAC 392-415-055 and 392-415-050 for more information.

Example: 10.00 / 2.5 = 4.000

## 2.2.4.9 Cumulative: (Summary)

* *	1	REPORT						*****		s as allean		WANTED STORY OF STREET	Salovar 10		50e0483.60P 1		
	Grd		Cred	Cred	GPA	GPA	GPA		****	* * R.	EPORT	PERIOD	AND (	CUMULAT	IVE :	SUMMARY	*****
,	Lev	Mo/Yr	Earn	Attp	Earn	Attp	Pts	GPA	Gr	d		Cred	Cred	GPA	GPA	GPA	
/	##	MM/YYYY	#.##	#.##	#.##	#.##	###.##	#.###	Le	v Mc	o/Yr	Earn	Attp	Earn	Attp	Pts	GPA
	##	MM/YYYY	#.##	#.##	#.##	#.##	###.##	#.###	09	01	/2012	2.50	2.50	2.50	2.50	9.50	3.800
	##	MM/YYYY	#.##	#.##	#.##	#.##	###.##	#.###	09	06	/2012	2.50	2.50	2.50	2.50	9.50	3.800
	##	MM/YYYY	#.##	#.##	#.##	#.##	###.##	#.###	10	01	/2013	3.00	3.00	3.00	3.00	11.55	3.850
	##	MM/YYYY	#.##	#.##	#.##	#.##	###.##	#.###	10	06	/2013	3.00	3.00	3.00	3.00	11.50	3.833
	##	MM/YYYY	#.##	#.##	#.##	#.##	###.##	#.###	11	01	/2014	2.50	2.50	2.50	2.50	9.55	3.820
	##	MM/YYYY	#.##	#.##	#.##	#.##	###.##	#.###	11	06	/2014	2.50	2.50	2.50	2.50	9.35	3.740
	##	MM/YYYY	#.##	#.##	#.##	#.##	###.##	#.###	12	10	/2014	0.00	0.00	0.00	0.00	0.00	0.000
	##	MM/YYYY	#.##	#.##	#.##	#.##	###.##	#.###	12	01	/2015	3.00	3.00	2.50	2.50	9.85	3.940
	Cumu	lative:	##.##	##.##	##.##	##.##	###.##	#.###	Cu	mula	tive:	19.00	19.00	18.50	18.50	70.80	3.827

Fig. 2.2.4.9-a

Fig. 2.2.4.9-b

Data Type: Character Length: 48 Number of Lines: 1

Format: XXXXXXXXXX:

**Description**: This is the cumulative summary of the reporting period.

**Business Rules:** 

Notes:

**Example**: Cumulative:

### 2.2.4.9.1 Cred Earn

	#*** Grd	REPORT	PERIOD Cred	AND Cred	001101111	IVE S GPA	UMMARY GPA	*****	******	REPORT	PERIOD	AND	CUMULAT	IVE :	SUMMARY	*****
/	Lev	Mo/Yr	Earn	Attp	Earn	Attp	Pts	GPA	Grd		Cred	Cred	GPA	GPA	A GPA	
/	##	MM/YYYY	#.##	#.##	#.##	#.##	###.##	#.###	Lev	Mo/Yr	Earn	Attp	Earn	Attp	Pts	GPA
	##	MM/YYYY	#.##	#.##	#.##	#.##	###.##	#.###	09	01/2012	2.50	2.50	2.50	2.50	9.50	3.800
	##	MM/YYYY	#.##	#.##	#.##	#.##	###.##	#.###	09	06/2012	2.50	2.50	2.50	2.50	9.50	3.800
	##	MM/YYYY	#.##	#.##	#.##	#.##	###.##	#.###	10	01/2013	3.00	3.00	3.00	3.00	11.55	3.850
	##	MM/YYYY	#.##	#.##	#.##	#.##	###.##	#.###	10	06/2013	3.00	3.00	3.00	3.00	11.50	3.833
	##	MM/YYYY	#.##	#.##	#.##	#.##	###.##	#.###	11	01/2014	2.50	2.50	2.50	2.50	9.55	3.820
	##	MM/YYYY	#.##	#.##	#.##	#.##	###.##	#.###	11	06/2014	2.50	2.50	2.50	2.50	9.35	3.740
	##	MM/YYYY	#.##	#.##	#.##	#.##	###.##	#.###	12	10/2014	0.00	0.00	0.00	0.00	0.00	0.000
	##	MM/YYYY	#.##	#.##	#.##	#.##	###.##	#.###	12	01/2015	3.00	3.00	2.50	2.50	9.85	3.940
	Cumu	lative:	##.##	##.##	##.##	##.##	###.##	#.###	Cumu	lative:	19.00	19.00	18.50	18.50	70.80	3.827

Fig. 2.2.4.9.1-a

Fig. 2.2.4.9.1-b

Data Type: Decimal Length: 4,2 Number of Lines: 1

Format: ##.##

**Description**: The total credits earned.

**Business Rules:** 

Notes:

**Example**: 2.50 + 2.50 + 3.00 + 3.00 + 2.50 + 2.50 + 0.00 + 3.00 =**19.00** 

### 2.2.4.9.2 Cred Attp

***	d*** Grd	REPORT	PERIOD Cred	AND Cred	001101111	IVE S GPA	UMMARY GPA	*****	******	REPORT	PERIOD	AND	CUMULAT	IVE :	SUMMARY	*****
/	Lev	Mo/Yr	Earn	Attp	Earn	Attp	Pts	GPA	Grd		Cred	Cred	GPA	GPA	GPA	
/	##	MM/YYYY	#.##	#.##	#.##	#.##	###.##	#.###	Lev	Mo/Yr	Earn	Attp	Earn	Attp	Pts	GPA
	##	MM/YYYY	#.##	#.##	#.##	#.##	###.##	#.###	09	01/2012	2.50	2.50	2.50	2.50	9.50	3.800
	##	MM/YYYY	#.##	#.##	#.##	#.##	###.##	#.###	09	06/2012	2.50	2.50	2.50	2.50	9.50	3.800
	##	MM/YYYY	#.##	#.##	#.##	#.##	###.##	#.###	10	01/2013	3.00	3.00	3.00	3.00	11.55	3.850
	##	MM/YYYY	#.##	#.##	#.##	#.##	###.##	#.###	10	06/2013	3.00	3.00	3.00	3.00	11.50	3.833
	##	MM/YYYY	#.##	#.##	#.##	#.##	###.##	#.###	11	01/2014	2.50	2.50	2.50	2.50	9.55	3.820
	##	MM/YYYY	#.##	#.##	#.##	#.##	###.##	#.###	11	06/2014	2.50	2.50	2.50	2.50	9.35	3.740
	##	MM/YYYY	#.##	#.##	#.##	#.##	###.##	#.###	12	10/2014	0.00	0.00	0.00	0.00	0.00	0.000
	##	MM/YYYY	#.##	#.##	#.##	#.##	###.##	#.###	12	01/2015	3.00	3.00	2.50	2.50	9.85	3.940
	Cumu	lative:	##.##	##.##	##.##	##.##	###.##	#.###	Cumu	lative:	19.00	19.00	18.50	18.50	70.80	3.827

Fig. 2.2.4.9.2-a

Fig. 2.2.4.9.2-b

Data Type: Decimal Length: 4,2 Number of Lines: 1

Format: ##.##

**Description**: The total credits attempted.

**Business Rules:** 

Notes:

**Example**: 2.50 + 2.50 + 3.00 + 3.00 + 2.50 + 2.50 + 0.00 + 3.00 =**19.00** 

### 2.2.4.9.3 GPA Earn

***#*** Grd	REPORT :	PERIOD Cred	AND C	CUMULAT GPA	IVE S GPA	UMMARY GPA	*****	*/*****	REPORT	PERIOD	AND '	CUMULAT	IVE S	SUMMARY	*****
/ Lev	Mo/Yr	Earn	Attp		Attp	Pts	GPA	Grd		Cred	Cred	l GPA	GPA	GPA	
/ ##	MM/YYYY	#.##	#.##				#.###	Lev	Mo/Yr	Earn	Attp	Earn	Attp	Pts	GPA
##	MM/YYYY	#.##	#.##		#.##	###.##	#.###	09	01/2012	2.50	2.50	2.50	2.50	9.50	3.800
##	MM/YYYY	#.##	#.##	#.##	#.##	###.##	#.###	09	06/2012	2.50	2.50	2.50	2.50	9.50	3.800
##	MM/YYYY	#.##	#.##	#.##	#.##	###.##	#.###	10	01/2013	3.00	3.00	3.00	3.00	11.55	3.850
##	MM/YYYY	#.##	#.##	#.##	#.##	###.##	#.###	10	06/2013	3.00	3.00	3.00	3.00	11.50	3.833
##	MM/YYYY	#.##	#.##		#.##	###.##	#.###	11	01/2014	2.50	2.50	2.50	2.50	9.55	3.820
##	MM/YYYY	#.##	#.##	#.##	#.##	###.##	#.###	11	06/2014	2.50	2.50	2.50	2.50	9.35	3.740
##	MM/YYYY	#.##	#.##	#.##	#.##	###.##	#.###	12	10/2014	0.00	0.00	0.00	0.00	0.00	0.000
##	MM/YYYY	#.##	#.##	#.##	#.##	###.##	#.###	12	01/2015	3.00	3.00	2.50	2.50	9.85	3.940
Cumu	ılative:	##.##	##.##	##.##	##.##	###.##	#.###	Cumu	ılative:	19.00	19.00	18.50	18.50	70.80	3.827
Fig. 2.2	.4.9.3-a							Fig. 2.	2.4.9.3-	b					

Data Type: Decimal Length: 4,2 Number of Lines: 1

Format: ##.##

**Description**: The total GPA credits earned.

**Business Rules:** 

Notes:

**Example**: 2.50 + 2.50 + 3.00 + 3.00 + 2.50 + 2.50 + 0.00 + 2.50 =**18.50** 

### 2.2.4.9.4 GPA Attp

*	****** Grd	REPORT	PERIOD Cred	AND Cred		IVE S GPA	UMMARY GPA	*****	******	REPORT	PERIOD	AND (	רב.דוווודי	י דעדי	STIMMADY	*****
	Lev	Mo/Yr	Earn	Attr		Attp		GPA	Grd	KELOKI	Cred	Cred		GPA		
1	##	MM/YYYY		#.##			###.##	#.###		Mo/Yr	Earn	Attp		Attr		GPA
	##	MM/YYYY	#.##	#.##	#.##	#.##	###.##	#.###	09	01/2012	2.50	2.50		2.50		3.800
	##	MM/YYYY	#.##	#.##	#.##	#.##	###.##	#.###	09	06/2012	2.50	2.50	2.50	2.50	9.50	3.800
	##	MM/YYYY	#.##	#.##	#.##	#.##	###.##	#.###	10	01/2013	3.00	3.00	3.00	3.00	11.55	3.850
	##	MM/YYYY	#.##	#.##	#.##	#.##	###.##	#.###	10	06/2013	3.00	3.00	3.00	3.00	11.50	3.833
	##	MM/YYYY	#.##	#.##	#.##	#.##	###.##	#.###	11	01/2014	2.50	2.50	2.50	2.50	9.55	3.820
	##	MM/YYYY	#.##	#.##	#.##		###.##	#.###	11	06/2014	2.50	2.50	2.50	2.50	9.35	3.740
	##	MM/YYYY		#.##			###.##	#.###	12	10/2014	0.00	0.00	0.00	0.00	0.00	0.000
	##	MM/YYYY		#.##		#.##		#.###	12	01/2015	3.00	3.00	2.50	2.50	9.85	3.940
	Cumu	lative:	##.##	##.##	##.##	##.##	###.##	#.###	Cumu	ılative:	19.00	19.00	18.50	18.50	70.80	3.827
			#.##	##.##			###.##	#.###		01/2015 llative:		JUNE 1988	200000000000000000000000000000000000000	18.50		G000000000

Fig. 2.2.4.9.4-a Fig. 2.2.4.9.4-b

Data Type: Decimal Length: 4,2 Number of Lines: 1

Format: ##.##

**Description**: The total GPA credits attempted.

**Business Rules:** 

Notes:

**Example**: 2.50 + 2.50 + 3.00 + 3.00 + 2.50 + 2.50 + 0.00 + 2.50 =**18.50** 

### 2.2.4.9.5 GPA Pts

*		REPORT	PERIOD Cred			IVE S GPA	UMMARY GPA	*****		DEDODE	DEDICO	2110	~~~~~~		313843 DI	1.1.1.1.1.1.1
	Grd	No. 757	10.00	Crec				CDA		REPORT						*****
		Mo/Yr	Earn	Attr		Attp		GPA	Grd		Cred	Cred	GPA	GPA	GPA	
1	##	MM/YYYY	#.##	#.##	#.##	#.##	###.##	#.###	Lev	Mo/Yr	Earn	Attp	Earn	Attp	Pts	GPA
	##	MM/YYYY	#.##	#.##	#.##	#.##	###.##	#.###	09	01/2012	2.50	2.50	2.50	2.50	9.50	3.800
	##	MM/YYYY	#.##	#.##	#.##	#.##	###.##	#.###	09	06/2012	2.50	2.50	2.50	2.50	9.50	3.800
	##	MM/YYYY	#.##	#.##	#.##	#.##	###.##	#.###	10	01/2013	3.00	3.00	3.00	3.00	11.55	3.850
	##	MM/YYYY	#.##	#.##	#.##	#.##	###.##	#.###	10	06/2013	3.00	3.00	3.00	3.00	11.50	3.833
	##	MM/YYYY	#.##	#.##	#.##	#.##	###.##	#.###	11	01/2014	2.50	2.50	2.50	2.50	9.55	3.820
	##	MM/YYYY	#.##	#.##	#.##	#.##	###.##	#.###	11	06/2014	2.50	2.50	2.50	2.50	9.35	3.740
	##	MM/YYYY	#.##	#.##	#.##	#.##	###.##	#.###	12	10/2014	0.00	0.00	0.00	0.00	0.00	0.000
	##	MM/YYYY	#.##	#.##	#.##	#.##	###.##	#.###	12	01/2015	3.00	3.00	2.50	2.50	9.85	3.940
	Cumu	lative:	##.##	##.##	##.##	##.##	###.##	#.###	Cumi	ılative:	19.00	19.00	18.50	18.50	70.80	3.827
_																

Fig. 2.2.4.9.5-a Fig. 2.2.4.9.5-b

Data Type: Decimal Length: 5,2 Number of Lines: 1

Format: ###.##

**Description**: The total GPA points.

**Business Rules:** 

Notes:

**Example**: 9.50 +9.50 +11.55+11.50 +9.55 +9.35 +0.00 + 9.85 = **70.80** 

### 2.2.4.9.6 GPA

Grd Cred Cred GPA GPA GPA   ******* REPORT PERIOD AND CUMULATIVE SUMMARY ***  Lev Mo/Yr Earn Attp Earn Attp Pts GPA Grd Cred GPA GPA GPA	
Lev Mo/Yr Earn Attp Earn Attp Pts GPA Grd Cred GPA GPA GPA	
## MMYYYY ### ### ### ##### Lev Mo/Yr Earn Atto Earn Atto Pts GP.	4
## MM/YYYY #.## #.## #.## #.## #.## 09 01/2012 2.50 2.50 2.50 2.50 3.80	
## MM/YYYY #.## #.## #.## #.## #.## 09 06/2012 2.50 2.50 2.50 2.50 9.50 3.80	)
## MM/YYYY #.## #.## #.## #.## #.## 10 01/2013 3.00 3.00 3.00 3.00 11.55 3.85	)
## MM/YYYY #.## #.## #.## #.## #.## 10 06/2013 3.00 3.00 3.00 3.00 11.50 3.83:	3
## MM/YYYY #.## #.## #.## #.## #.## 11 01/2014 2.50 2.50 2.50 2.50 9.55 3.82	)
## MM/YYYY #.## #.## #.## #.## #.## 11 06/2014 2.50 2.50 2.50 2.50 9.35 3.74	)
## MM/YYYY #.## #.## #.## #.## #.## 12 10/2014 0.00 0.00 0.00 0.00 0.00 0.00	j
## MM/YYYY #.## #.## #.## #.## #.## 12 01/2015 3.00 3.00 2.50 2.50 9.85 3.94	)
Cumulative: ##.## ##.## ##.## ##.## ##.## Cumulative: 19.00 19.00 18.50 18.50 70.80 3.82	*

Fig. 2.2.4.9.6-a Fig. 2.2.4.9.6-b

Data Type: Decimal Length: 4,3 Number of Lines: 1

Format: #.###

**Description**: The student's overall GPA.

**Business Rules**: Divide the Cumulative GPA Points by the Cumulative GPA Credits Attempted and round to the third decimal place.

#### **TOTAL Cumulative GPA Points / TOTAL Cumulative GPA Credits Attempted**

Notes: Please see WAC 392-415-055 and 392-415-050 for more information.

**Example**: 70.80 / 18.50 = **3.827** 

### 2.2.5 ADDITIONAL STATE REQUIREMENTS

****** ADDITIONAL STATE REQUIR	EMENTS ********	****** ADDITIONAL STATE REQUIREM	ENTC +++++++
READING STANDARD	XXXXXXXX	READING STANDARD	MET
WRITING STANDARD	XXXXXXXX	WRITING STANDARD	MET
ENGLISH LANGUAGE ARTS STANDARD	XXXXXXX	ENGLISH LANGUAGE ARTS STANDARD	MET
MATHEMATICS STANDARD	XXXXXXX	MATHEMATICS STANDARD	MET
HIGH SCHOOL & BEYOND PLAN	XXXXXXX	HIGH SCHOOL & BEYOND PLAN	MET
WASHINGTON STATE HISTORY	XXXXXXXX	WASHINGTON STATE HISTORY	MET
*************	******	************	**********
XXXXXXXXXXXXXXXXXXXXXXXXXXXXXXXXXXXXXXX	XXXXXX	CERTIFICATE OF ACADEMIC ACHIEVEMENT	EARNED
XXXXXXXXXXXXXXXXXXXXXXXXXXXXXXXXXXXXXX	XXXXXXX-XXXXXXX	WA STATE SEAL OF BILITERACY	EARNED-SPANISH
XXXXXXXXXXXXXXXXXXXXXXXXXXXXXXXXXXXXXX	XXXXXXXXXX	WA STATE HIGHER ED PLACEMENT AGREEMENT	ELA / MATH

Fig. 2.2.5-a (c/o 2016 forward)

Fig. 2.2.5-b (c/o 2016 forward)

Data Type: Character Length: 51 Number of Lines: 1

Format: \*...\* X...X \*...\*

**Description**: This subsection is the student's additional state requirements data information.

#### **Business Rules:**

**Notes**: As noted in the Layout section of this document, only display elements that apply to the student. Do not include values that do not apply. Valid values are determined by the students Graduation Requirements Year.

Example: \*\*\*\*\*\* ADDITIONAL STATE REQUIREMENTS \*\*\*\*\*\*\*

## 2.2.5.1 READING STANDARD (Ending with the Class of 2015)

READING STANDARD WRITING STANDARD ENGLISH LANGUAGE ARTS STANDARD MATHEMATICS STANDARD MIGH SCHOOL & BEYOND PLAN WASHINGTON STATE HISTORY	XXXXXXXX XXXXXXXX XXXXXXXX XXXXXXXX XXXX	READING STANDARD WRITING STANDARD WRITING STANDARD ENGLISH LANGUAGE ARTS STANDARD MATHEMATICS STANDARD HIGH SCHOOL & BEYOND PLAN WASHINGTON STATE HISTORY	ME ME ME ME ME ME
X0000000000000000000000000000000000000	XXXXXX >XXXXXXXXXXXXXXXXXXXXXXXXXXXXXX	CERTIFICATE OF ACADEMIC ACHIEVEMENT WA STATE SEAL OF BILITERACY WA STATE HIGHER ED PLACEMENT AGREEMENT	EARNED EARNED-SPANISH ELA / MATH

Fig. 2.2.5.1-a Fig. 2.2.5.1-b

Data Type: Character Length: 40 Number of Lines: 1

Format: X...

**Description**: Heading for the graduation requirement of meeting the Washington State Reading standard.

**Business Rules**: Beginning with the graduating class of 2008 and ending with the class of 2013, it is a graduation requirement to meet the state reading standard on the high school assessment or by one of the approved alternatives. This heading should be displayed on all transcripts for students in the graduating class of 2008 through the graduating class of 2013. For students in the graduating classes of 2014 and 2015, this heading is optional depending on the assessments the student took. Beginning with students graduating in 2016 or any year after, this is no longer a graduation requirement and will not be included. The English Language Arts Standard (2.2.5.3) replaces the Reading Standard (2.2.5.1) and the Writing Standard (2.2.5.2) beginning with the class of 2016.

**Notes**: Students can meet the graduation requirement by successfully meeting the Washington State Reading (HSPE) AND Washington State Writing Standard (HSPE) OR by successfully meeting the Washington State English Language Arts Standard (SBA).

**Example:** Reading Standard

### 2.2.5.1.1 (READING STANDARD Status)

******** ADDITIONAL STATE REQUIRED READING STANDARD WRITING STANDARD ENGLISH LANGUAGE ARTS STANDARD MATHEMATICS STANDARD HIGH SCHOOL & BEYOND PLAN WASHINGTON STATE HISTORY	MENTS ********  XXXXXXX  XXXXXXX  XXXXXXX  XXXXXX	******** ADDITIONAL STATE REQUIREM READING STANDARD WRITING STANDARD ENGLISH LANGLAGE ARTS STANDARD MATHEMATICS STANDARD HIGH SCHOOL & BEYOND PLAN WASHINGTON STATE HISTORY	IENTS ********  MET  MET  MET  MET
************	******	**************	*********
XXXXXXXXXXXXXXXXXXXXXXXXXXXXXXXXXXXXXX	XXXXXX	CERTIFICATE OF ACADEMIC ACHIEVEMENT	EARNED
XXXXXXXXXXXXXXXXXXXXXXXXXXXXXXXXXXXXXX	XXXXXXXXXXXXXXXXXXXXXXXXXXXXXXXXXXXXXX	WA STATE SEAL OF BILITERACY	EARNED-SPANISH
********************************	*********	WA STATE HIGHER ED PLACEMENT AGREEMENT	ELA / MATH

Fig. 2.2.5.1.1-a

Fig. 2.2.5.1.1-b

Data Type: Character Length: 7 Number of Lines: 1

Format: XXXXXXX

**Description**: The student's status towards meeting the Washington State Reading standard.

**Business Rules**: A student who has met standard on the high school assessment or one of the approved alternatives for a CAA or CIA will have a value of MET displayed here. If the student has been granted a Special, Unavoidable Circumstance Waiver, Awareness Level Waiver, or Out of State Transfer Waiver the value displayed here will be WAIVED. Information regarding high school assessment waivers can be found <a href="here">here</a>. For students in the graduating classes of 2014 and 2015, this heading is optional depending on the student's choice of assessment. Beginning with students graduating in 2016 or any year after, this is no longer a graduation requirement and will not be included.

Allowable values

MET WAIVED NOT MET

Notes:

**Example: MET** 

## 2.2.5.2 WRITING STANDARD (Ending with the Class of 2015)

READING STANDARD WRITING STANDARD ENGLISH LANGUAGE ARTS STANDARD MATHEMATICS STANDARD MICH STANDARD MATHEMATICS STANDARD HIGH SCHOOL & BEYOND PLAN WASHINGTON STATE HISTORY	XXXXXXX XXXXXXX XXXXXXX XXXXXXX	READING STANDARD WRITING STANDARD ENGLISH LANGUAGE ARTS STANDARD ENGLISH LANGUAGE ARTS STANDARD MATHEMATICS STANDARD HIGH SCHOOL & BEYOND PLAN WASHINGTON STATE HISTORY	ME ME ME ME ME ME
xxxxxxxxxxxxxxxxxxxxxxxxxxxxxxxxxxxxxx	XXXXXX XXXXXX XXXXXX	CERTIFICATE OF ACADEMIC ACHIEVEMENT WA STATE SEAL OF BILITERACY WA STATE HIGHER ED PLACEMENT AGREEMENT Fig. 2.2.5.2-b	EARNEI EARNED-SPANISI ELA / MATI

Data Type: Character Length: 40 Number of Lines: 1

Format: X...

**Description**: Heading for the graduation requirement of meeting the Washington State Writing standard.

**Business Rules**: Beginning with the graduating class of 2008 and ending with the class of 2013, it is a graduation requirement to meet the state writing standard on the high school assessment or by one of the approved alternatives. This heading should be displayed on all transcripts for students in the graduating class of 2008 through the graduating class of 2013. For students in the graduating classes of 2014 and 2015, this heading is optional depending on the student's choice of assessment. Beginning with students graduating in 2016 or any year after, this is no longer a graduation requirement and will not be included. The English Language Arts Standard (2.2.5.3) replaces the Reading Standard (2.2.5.1) and the Writing Standard (2.2.5.2) beginning with the class of 2016.

**Notes**: Students can meet the graduation requirement by successfully meeting the Washington State Reading (HSPE) AND Washington State Writing Standard (HSPE) OR by successfully meeting the Washington State English Language Arts Standard (SBA).

**Example:** Writing Standard

Fig. 2.2.5.2.1-b

### 2.2.5.2.1 (WRITING STANDARD Status)

******** ADDITIONAL STATE REQUIREM READING STANDARD WRITING STANDARD ENGLISH LANGUAGE ARTS STANDARD MATHEMATICS STANDARD HIGH SCHOOL & BEYOND PLAN WASHINGTON STATE HISTORY	XXXXXXX XXXXXXXX XXXXXXXX XXXXXXXX XXXXXX	******** ADDITIONAL STATE REQUIREM READING STANDARD WRITING STANDARD ENGLISH LANGUAGE ARTS STANDARD MATHEMATICS STANDARD HIGH SCHOOL & BEYOND PLAN WASHINGTON STATE HISTORY	MET MET MET MET MET MET
XXXXXXXXXXXXXXXXXXXXXXXXXXXXXXXXXXXXXX	XXXXXX XXXXXXXX-XXXXXXX XXXXXXXXXXXXXX	CERTIFICATE OF ACADEMIC ACHIEVEMENT WA STATE SEAL OF BILLITERACY WA STATE HIGHER ED PLACEMENT AGREEMENT	EARNED EARNED-SPANISH ELA / MATH

Fig. 2.2.5.2.1-a

Data Type: Character Length: 7 Number of Lines: 1

Format: XXXXXXX

**Description**: The student's status towards meeting the Washington State Writing standard.

**Business Rules**: A student who has met standard on the high school assessment or one of the approved alternatives for a CAA or CIA will have a value of MET displayed here. If the student has been granted a Special, Unavoidable Circumstance Waiver, Awareness Level Waiver, or Out of State Transfer Waiver the value displayed here will be WAIVED. Information regarding high school assessment waivers can be found <a href="here">here</a>. For students in the graduating classes of 2014 and 2015, this heading is optional depending on the student's choice of assessment. Beginning with students graduating in 2016 or any year after, this is no longer a graduation requirement and will not be included.

Allowable values

MET WAIVED NOT MET

Notes:

**Example: MET** 

### 2.2.5.3 ENGLISH LANGUAGE ARTS STANDARD (Beginning with the Class of 2014)

******** ADDITIONAL STATE REQUIRE READING STANDARD WRITING STANDARD ENGLISH LANGUAGE ARTS STANDARD MATHEMATICS STANDARD HIGH SCHOOL & BEYOND PLAN WASHINGTON STATE HISTORY	XXXXXXXX XXXXXXXX XXXXXXXX XXXXXXXX	******** ADDITIONAL STATE REQUIREN READING STANDARD WRITING STANDARD ENGLISH LANGUAGE ARTS STANDARD MATHEMATICS STANDARD HIGH SCHOOL & BEYOND PLAN WASHINGTON STATE HISTORY	MET MET MET MET MET MET
xxxxxxxxxxxxxxxxxxxxxxxxxxxxxxxxxxxxxx	XXXXXX XXXXXXXXXXXXXXXXXXXXXXXXXXXXXXX	CERTIFICATE OF ACADEMIC ACHIEVEMENT WA STATE SEAL OF BILITERACY WA STATE HIGHER ED PLACEMENT AGREEMENT Fig. 2.2.5.3-b	EARNED EARNED-SPANISH ELA / MATH

Data Type: Character Length: 40 Number of Lines: 1

Format: X...

**Description**: Heading for the graduation requirement of meeting the Washington State English Language Arts standard.

Business Rules: For students in the graduating classes of 2014 and 2015, this heading is optional depending on the student's choice of assessment. Beginning with students graduating in 2016 or any year after, it is a graduation requirement to meet the state English Language Arts standard on the high school assessment(s) or by one of the approved alternatives. This heading can be displayed on all transcripts for students in the graduating class of 2014 and later, and should be displayed on all transcripts for students in the graduating class of 2016 or later.

Notes: Students in the graduating classes of 2014 and 2015 can meet the graduation requirement by successfully meeting the Washington State Reading (HSPE) AND Washington State Writing Standard (HSPE) OR by successfully meeting the Washington State English Language Arts Standard (SBA). Students in the graduating class of 2016 can meet the graduation requirement by meeting the Washington State English Language Arts Standard by passing the HSPE in reading AND writing or by passing the SBA in English Language Arts. Students in the graduating classes of 2017 and later can meet the graduation requirement by meeting the Washington State English Language Arts Standard by passing the SBA in English Language Arts.

**Example:** English Language Arts Standard

### 2.2.5.3.1 (ENGLISH LANGUAGE ARTS STANDARD Status)

********* ADDITIONAL STATE REQUIREM READING STANDARD WRITING STANDARD ENGLISH LANUAGE ARTS STANDARD MATHEMATICS STANDARD HIGH SCHOOL & BEYOND PLAN WASHINGTON STATE HISTORY	MET MET MET MET MET MET	******** ADDITIONAL STATE REQUIRED READING STANDARD WRITING STANDARD ENGLISH LANGUAGE ARTS STANDARD MATHEMATICS STANDARD HIGH SCHOOL & BEYOND PLAN WASHINGTON STATE HISTORY	MET MET MET MET MET MET
CERTIFICATE OF ACADEMIC ACHIEVEMENT WA STATE SEAL OF BILITERACY WA STATE HIGHER ED PLACEMENT AGREEMENT	EARNED EARNED-SPANISH ELA / MATH	CERTIFICATE OF ACADEMIC ACHIEVEMENT WA STATE SEAL OF BILITERACY WA STATE HIGHER ED PLACEMENT AGREEMENT	EARNED EARNED-SPANISH ELA / MATH
Fig. 2.2.5.3.1-a		Fig. 2.2.5.3.1-b	

Fig. 2.2.5.3.1-a

Data Type: Character Length: 7 Number of Lines: 1

Format: XXXXXXX

**Description**: The student's status towards meeting the Washington State English Language Arts standard.

Business Rules: A student who has met standard on the high school assessment or one of the approved alternatives for a CAA or CIA will have a value of MET displayed here. If the student has been granted a Special, Unavoidable Circumstance Waiver, Awareness Level Waiver, or Out of State Transfer Waiver the value displayed here will be WAIVED. Information regarding high school assessment waivers can be found here. For students in the graduating classes of 2014 and 2015, this heading is optional depending on the student's choice of assessment. Beginning with students graduating in 2016 or any year after, it is a graduation requirement to meet the state English Language Arts standard on the high school assessment(s) or by one of the approved alternatives.

Allowable values

**MET** WAIVFD **NOT MET** 

Notes:

**Example: MET** 

## 2.2.5.4 MATHEMATICS STANDARD (Beginning with the Class of 2013)

******** ADDITIONAL STATE REQUIREM READING STANDARD WRITING STANDARD ENGLISH LANGUAGE ARTS STANDARD MATHEMATICS STANDARD HIGH SCHOOL & BEYOND PLAN WASHINGTON STATE HISTORY	XXXXXXXX XXXXXXXX XXXXXXXX XXXXXXXX XXXX	******** ADDITIONAL STATE REQUIREM READING STANDARD WRITING STANDARD ENCLISH LANGUAGE ARTS STANDARD MATHEMATICS STANDARD HIGH SCHOOL & BEYOND PLAN WASHINGTON STATE HISTORY	MET MET MET MET MET MET
XXXXXXXXXXXXXXXXXXXXXXXXXXXXXXXXXXXXXX	XXXXXX	CERTIFICATE OF ACADEMIC ACHIEVEMENT	EARNED
	XXXXXXXX-XXXXXXXX	WA STATE SEAL OF BILITERACY	EARNED-SPANISH
	XXXXXXXXXXXXX	WA STATE HIGHER ED PLACEMENT AGREEMENT	ELA / MATH

Fig. 2.2.5.4-a

Fig. 2.2.5.4-b

Data Type: Character Length: 40 Number of Lines: 1

Format: X...

**Description**: Heading for the graduation requirement of meeting the Washington State Mathematics standard.

**Business Rules**: Beginning with the graduating class of 2013, it is a graduation requirement to meet the state mathematics standard on the high school assessment or by one of the approved alternatives. This heading should be displayed on all transcripts for students in the graduating class of 2013 and later.

Notes:

**Example:** Mathematics Standard

### 2.2.5.4.1 (MATHEMATICS STANDARD Status)

********* ADDITIONAL STATE REQUIRE READING STANDARD WRITING STANDARD ENGLISH LANGUAGE ARTS STANDARD MATHEMATICS STANDARD HIGH SCHOOL & BEYOND PLAN WASHINGTON STATE HISTORY	XXXXXXXX XXXXXXXX XXXXXXXX XXXXXXXX XXXX	READING STANDARD  READING STANDARD  WRITING STANDARD  ENGLISH LANGUAGE ARTS STANDARD  MATHEMATICS STANDARD  HIGH SCHOOL & BEYOND PLAN  WASHINGTON STATE HISTORY	MET MET MET MET MET MET
XXXXXXXXXXXXXXXXXXXXXXXXXXXXXXXXXXXXXX	XXXXXX XXXXXXXX-XXXXXXXX XXXXXXXXXXXXX	CERTIFICATE OF ACADEMIC ACHIEVEMENT WA STATE SEAL OF BILITERACY WA STATE HIGHER ED PLACEMENT AGREEMENT	EARNED EARNED-SPANISH ELA / MATH

Fig. 2.2.5.4.1-a

Fig. 2.2.5.4.1-b

Data Type: Character Length: 7 Number of Lines: 1

Format: XXXXXXX

**Description**: The student's status towards meeting the Washington State Mathematics standard.

**Business Rules**: A student who has met standard on the high school assessment or one of the approved alternatives for a CAA or CIA will have a value of MET displayed here. If the student has been granted a Special, Unavoidable Circumstance Waiver, Awareness Level Waiver, or Out of State Transfer Waiver the value displayed here will be WAIVED. Information regarding high school assessment waivers can be found here.

Allowable values

MET WAIVED NOT MET

Notes:

Example: MET

## 2.2.5.6 SCIENCE STANDARD (Beginning with the Class of 2021)

******* ADDITIONAL STATE REQUIREMEN READING STANDARD WRITING STANDARD ENGLISH LANGUAGE ARTS STANDARD MATHEMATICS STANDARD SCIENCE STANDARD HIGH SCHOOL & BEYOND PLAN WASHINGTON STATE HISTORY	XXXXXXXX XXXXXXXX XXXXXXXX XXXXXXXX XXXXXX	******** ADDITIONAL STATE REQUIREM READING STANDARD WRITING STANDARD ENGLISH LANGUAGE ARTS STANDARD MATHEMATICS STANDARD SCIENCE STANDARD HIGH SCHOOL & BEYOND PLAN WASHINGTON STATE HISTORY	MET MET MET MET MET MET MET
<b>XXXXXXXXXXXXXXXXXXXXXXXXXXXXXXXXXXXXX</b>	XXXXXX 0000000000000000000000000000000	CERTIFICATE OF ACADEMIC ACHIEVEMENT WA STATE SEAL OF BILITERACY WA STATE HIGHER ED PLACEMENT AGREEMENT	EARNED EARNED-SPANISH ELA / MATH

Fig. 2.2.5.6-a

Fig. 2.2.5.6-b

Data Type: Character Length: 40 Number of Lines: 1

Format: X...

**Description**: Heading for the graduation requirement of meeting the Washington State Science standard.

**Business Rules**: Beginning with the graduating class of 2021, it is a graduation requirement to meet the state science standard on the high school assessment or by one of the approved alternatives. This heading should be displayed on all transcripts for students in the graduating class of 2021 and later.

Notes:

Example: Science Standard

#### 2.2.5.6.1 (SCIENCE STANDARD Status)

******** ADDITIONAL STATE REQUIRE READING STANDARD WRITING STANDARD ENGLISH LANGUAGE ARTS STANDARD MATHEMATICS STANDARD SCIENCE STANDARD HIGH SCHOOL & BEYOND PLAN WASHINGTON STATE HISTORY	MENTS ********  0000000  0000000000000000000	READING STANDARD WRITING STANDARD WRITING STANDARD ENGLISH LANGUAGE ARTS STANDARD MATHEMATICS STANDARD SCIENCE STANDARD HIGH SCHOOL & BEYOND PLAN WASHINGTON STATE HISTORY	MET MET MET MET MET MET MET
**************************************	XXXXXXX XXXXXXXXXXXXXXXXXXXXXXXXXXXXXX	CERTIFICATE OF ACADEMIC ACHIEVEMENT WA STATE SEAL OF BILITERACY WA STATE HIGHER ED PLACEMENT AGREEMENT Fig. 2.2.5.6.1-b	EARNED EARNED-SPANISH ELA / MATH

Data Type: Character Length: 7 Number of Lines: 1

Format: XXXXXXX

**Description**: The student's status towards meeting the Washington State Science standard.

Business Rules: A student who has met standard on the high school assessment or one of the approved alternatives for a CAA or CIA will have a value of MET displayed here. If the student has been granted a Special, Unavoidable Circumstance Waiver, Awareness Level Waiver, or Out of State Transfer Waiver the value displayed here will be WAIVED. Information regarding high school assessment waivers can be found here.

Allowable values

**MET WAIVED NOT MET** 

Notes:

Example: MET

### 2.2.5.7 HIGH SCHOOL & BEYOND PLAN

******* ADDITIONAL STATE REQUIREMEN READING STANDARD WRITING STANDARD ENGLISH LANGUAGE ARTS STANDARD MATHEMATICS STANDARD HIGH SCHOOL & BEYOND PLAN WASHINGTON STATE HISTORY	XXXXXXXX XXXXXXXX XXXXXXXX	******** ADDITIONAL STATE REQUIREM READING STANDARD WRITING STANDARD ENGLISH LANGUAGE ARTS STANDARD MATHEMATICS STANDARD HIGH SCHOOL & BEYOND PLAN WASHINGTON STATE HISTORY	MET MET MET MET MET MET
XXXXXXXXXXXXXXXXXXXXXXXXXXXXXXXXXXXXXXX	XXXXXX 0000000-2000000000000000000000000	CERTIFICATE OF ACADEMIC ACHIEVEMENT WA STATE SEAL OF BILITERACY WA STATE HIGHER ED PLACEMENT AGREEMENT	EARNED EARNED-SPANISH ELA / MATH

Fig. 2.2.5.7-a Fig. 2.2.5.7-b

Data Type: Character Length: 40 Number of Lines: 1

Format: X...

**Description**: Heading for high school and beyond plan information.

**Business Rules**: Beginning with the graduating class of 2008, note that the high school and beyond plan graduation requirement was met or not met by the student.

Notes:

**Example**: High School & Beyond Plan

### 2.2.5.7.1 (HIGH SCHOOL & BEYOND PLAN Status)

********** ADDITIONAL STATE REQUIRE READING STANDARD WRITING STANDARD ENGLISH LANGUAGE ARTS STANDARD MATHEMATICS STANDARD HIGH SCHOOL & BEYOND PLAN WASHINGTON STATE HISTORY	XXXXXXXX XXXXXXXX XXXXXXXX XXXXXXXX	******** ADDITIONAL STATE REQUIREM READING STANDARD WRITING STANDARD ENGLISH LANGUAGE ARTS STANDARD MATHEMATICS STANDARD HIGH SCHOOL & BEYOND PLAN WASHINGTON STATE HISTORY	MET MET MET MET MET MET
XXXXXXXXXXXXXXXXXXXXXXXXXXXXXXXXXXXXXX	XXXXXXX XXXXXXX XXXXXXXXXXXXXXXXXXXXXX	CERTIFICATE OF ACADEMIC ACHIEVEMENT WA STATE SEAL OF BILITERACY WA STATE HIGHER ED PLACEMENT AGREEMENT	EARNED EARNED-SPANISH ELA / MATH

Fig. 2.2.5.7.1-a

Fig. 2.2.5.7.1-b

Data Type: Character Length: 7 Number of Lines: 1

Format: XXXXXXX

**Description**: The student's status regarding the high school beyond plan requirement.

**Business Rules:** 

Allowable values

MET NOT MET

Notes:

Example: MET

### 2.2.5.8 CULMINATING PROJECT (Ended with students who graduated in 2014)

Data Type: Length: Number of Lines:
Format:
Description:
<b>Business Rules</b> : Beginning with students graduating in 2015 or any year after, this is no longer a graduation requirement and will not be included.
Notes:
Example: Culminating Project

### 2.2.5.8.1 (CULMINATING PROJECT Status)

Data Type: Length: Number of Lines:
Format:
<b>Description</b> : Beginning with students graduating in 2015 or any year after, this is no longer a graduation requirement and will not be included.
Business Rules:
Notes:
Example:

### 2.2.5.9 WASHINGTON STATE HISTORY

******** ADDITIONAL STATE REQUIRED READING STANDARD WRITING STANDARD ENGLISH LANGUAGE ARTS STANDARD MATHEMATICS STANDARD HIGH SCHOOL & BEYOND PLAN WASHINGTON STATE HISTORY	XXXXXXXX XXXXXXXX XXXXXXXX XXXXXXXX XXXX	******** ADDITIONAL STATE REQUIREN READING STANDARD WRITING STANDARD ENGLISH LANGUAGE ARTS STANDARD MATHEMATICS STANDARD HIGH SCHOOL & BEYOND PLAN WASHINGTON STATE HISTORY	MET MET MET MET MET MET
xxxxxxxxxxxxxxxxxxxxxxxxxxxxxxxxxxxxxx	XXXXXX XXXXXXXXXXXXXXXXXXXXXXXXXXXXXXX	CERTIFICATE OF ACADEMIC ACHIEVEMENT WA STATE SEAL OF BILITERACY WA STATE HIGHER ED PLACEMENT AGREEMENT Fig. 2.2.5.9-b	EARNED EARNED-SPANISH ELA / MATH

Data Type: Character Length: 40 Number of Lines: 1

Format: X...

**Description**: Heading for Washington State History information.

Business Rules: Beginning with the 2012-13 school year, note that the Washington State History graduation requirement was met, not met, or waived by the student.

Notes:

**Example:** Washington State History

### 2.2.5.9.1 (WASHINGTON STATE HISTORY Status)

******** ADDITIONAL STATE REQUIREMENTS ********  READING STANDARD XXXXXXXX WRITING STANDARD XXXXXXXX ENGLISH LANGUAGE ARTS STANDARD XXXXXXXX MATHEMATICS STANDARD XXXXXXXX HIGH SCHOOL & BEYOND PLAN XXXXXXX WASHINGTON STATE HISTORY	MET WITHING STANDARD MET WRITING STANDARD MET ENGLISH LANGUAGE ARTS STANDARD MET MATHEMATICS STANDARD MET HIGH SCHOOL & BEYOND PLAN MET
**************************************	*********************
XXXXXXXXXXXXXXXXXXXXXXXXXXXXXXXXXXXXXX	
XXXXXXXXXXXXXXXXXXXXXXXXXXXXXXXXXXXXXX	WA STATE HIGHER ED PLACEMENT AGREEMENT ELA / MATH

Fig. 2.2.5.9.1-a

Fig. 2.2.5.9.1-b

Data Type: Character Length: 7 Number of Lines: 1

Format: XXXXXXX

**Description**: The student's status regarding the Washington State History requirement.

**Business Rules:** 

Allowable values

MET NOT MET WAIVED

**Notes**: The met status of Washington State History courses taken at any academic level are recorded here. Only Washington State History courses taken at a high school academic level are recorded in the Academic Record section. The value of "WAIVED" is allowable for circumstances mentioned in WAC 180-51-067.

Example: MET

### 2.2.5.10 CERTIFICATE OF ACADEMIC ACHIEVEMENT or CERTIFICATE OF INDIVIDUAL ACHIEVEMENT

******* ADDITIONAL STATE REQUIRE READING STANDARD WRITING STANDARD ENGLISH LANGUAGE ARTS STANDARD MATHEMATICS STANDARD HIGH SCHOOL & BEYOND PLAN WASHINGTON STATE HISTORY	XXXXXXXX XXXXXXXX XXXXXXXX XXXXXXXX XXXX	******** ADDITIONAL STATE REQUIREM READING STANDARD WRITING STANDARD ENGLISH LANGUAGE ARTS STANDARD MATHEMATICS STANDARD HIGH SCHOOL & BEYOND PLAN WASHINGTON STATE HISTORY	ME1 ME1 ME1 ME1 ME1 ME1
XXXXXXXXXXXXXXXXXXXXXXXXXXXXXXXXXXXXXX	XXXXXX XXXXXXXX-XXXXXXXX XXXXXXXXXXXXX	CERTIFICATE OF ACADEMIC ACHIEVEMENT WA STATE SEAL OF BILITERACY WA STATE HIGHER ED PLACEMENT AGREEMENT	EARNED EARNED-SPANISH ELA / MATH

Fig. 2.2.5.10-a

Data Type: Character Length: 40 Number of Lines: 1

Format: X...

**Description**: Heading for Certificate of Academic Achievement (CAA) or Certificate of Individual Achievement (CIA) information.

Fig. 2.2.5.10-b

**Business Rules**: Beginning with the graduating class of 2008, note that the Certificate of Academic Achievement OR the Certificate of Individual Achievement was earned. If the student has not earned either of these two certificates, then the entire row should be displayed as \*\*\*. Additional examples of this display can be found in Appendix A of this document.

**Notes**: Each student transcript should either have the Certificate of Academic Achievement OR the Certificate of Individual Achievement documented, not both. If a student has met the requirements of both, only the Certificate of Academic Achievement should be shown.

Allowable values

**Example**: Certificate of Academic Achievement

### 2.2.5.10.1 (CERTIFICATE OF ACADEMIC ACHIEVEMENT or CERTIFICATE OF INDIVIDUAL ACHIEVEMENT Status)

******* ADDITIONAL STATE REQUIREMENT READING STANDARD WRITING STANDARD ENGLISH LANGUAGE ARTS STANDARD MATHEMATICS STANDARD HIGH SCHOOL & BEYOND PLAN WASHINGTON STATE HISTORY	XXXXXXX XXXXXXXX XXXXXXXX XXXXXXXX	******** ADDITIONAL STATE REQUIREM READING STANDARD WRITING STANDARD ENGLISH LANGUAGE ARTS STANDARD MATHEMATICS STANDARD HIGH SCHOOL & BEYOND PLAN WASHINGTON STATE HISTORY	N N N N
XXXXXXXXXXXXXXXXXXXXXXXXXXXXXXXXXXXXXXX	XXXXXX	CERTIFICATE OF ACADEMIC ACHIEVEMENT	EARM
	XXXXXX-XXXXXXX	WA STATE SEAL OF BILITERACY	EARNED-SPAN
XXXXXXXXXXXXXXXXXXXXXXXXXXXXXXXXXXXXXX	XXXXXXXXXX	WA STATE HIGHER ED PLACEMENT AGREEMENT	ELA / M/

Fig. 2.2.5.10.1-a

Fig. 2.2.5.10.1-b

Data Type: Character Length: 7 Number of Lines: 1

Format: XXXXXXX

**Description**: The student's status regarding the Certificate of Academic Achievement (CAA) or Certificate of Individual Achievement (CIA).

**Business Rules**: If the student has earned either the certificate of academic achievement or the certificate of individual achievement, then this status should display EARNED. If the student has not earned either certificate, then the entire row should be displayed as \*\*\*. Additional examples of this display can be found in Appendix A of this document.

Allowable values

EARNED \*\*\*\*\*

Notes:

Example: EARNED

### 2.2.5.11 WASHINGTON STATE SEAL OF BILITERACY (Beginning with the Class of 2015)

Fig. 2.2.5.11-b

********* ADDITIONAL STATE REQUIR READING STANDARD WRITING STANDARD ENGLISH LANGUAGE ARTS STANDARD MATHEMATICS STANDARD HIGH SCHOOL & BEYOND PLAN WASHINGTON STATE HISTORY	XXXXXXXX XXXXXXXX XXXXXXXX XXXXXXXX XXXX	******** ADDITIONAL STATE REQUIRE READING STANDARD WRITING STANDARD ENGLISH LANGUAGE ARTS STANDARD MATHEMATICS STANDARD HIGH SCHOOL & BEYOND PLAN WASHINGTON STATE HISTORY	MET MET MET MET MET MET
XXXXXXXXXXXXXXXXXXXXXXXXXXXXXXXXXXXXXX	XXXXXX XXXXXXX-XXXXXXXX XXXXXXXXXXXXXX	CERTIFICATE OF ACADEMIC ACHIEVEMENT WA STATE SEAL OF BILITERACY WA STATE HIGHER ED PLACEMENT AGREEMENT	EARNED EARNED-SPANISH ELA / MATH

Fig. 2.2.5.11-a

Data Type: Character Length: 40 Number of Lines: 1

Format: X...

**Description**: Heading for Washington State Seal of Biliteracy and language.

**Business Rules**: Beginning with the graduating class of 2015, note that a Washington State Seal of Biliteracy was earned as well as the language that it was earned in. When the student demonstrates proficiency in one or more world languages, the heading will appear to indicate that the student is qualified to earn the seal. If the student has not earned or is not eligible to earn the Seal of Biliteracy, then the entire row should be displayed as \*\*\* or not include anything (no printed line). Additional examples of this display can be found in Appendix A of this document.

**Notes**: The Seal of Biliteracy is an award made by the state to recognize a student who has attained proficiency in both English and one or more other world languages by high school graduation. It is a statement of accomplishment that helps to signal evidence of a student's readiness for career and college and to engage as a global citizen.

Allowable values

**Example**: WA State Seal of Biliteracy

#### 2.2.5.11.1 (WASHINGTON STATE SEAL OF BILITERACY Status)

READING STANDARD READING STANDARD WRITING STANDARD ENGLISH LANGUAGE ARTS STANDARD MATHEMATICS STANDARD HIGH SCHOOL & BEYOND PLAN WASHINGTON STATE HISTORY	XXXXXXXXX XXXXXXXXX XXXXXXXXX XXXXXXXX	READING STANDARD WRITING STANDARD WRITING STANDARD ENGLISH LANGUAGE ARTS STANDARD MATHEMATICS STANDARD HIGH SCHOOL & BEYOND PLAN WASHINGTON STATE HISTORY	MET MET MET MET MET MET
XXXXXXXXXXXXXXXXXXXXXXXXXXXXXXXXXXXXXX	XXXXXX XXXXXX XXXXXXX XXXXXXX	CERTIFICATE OF ACADEMIC ACHIEVEMENT WA STATE SEAL OF BILITERACY WA STATE HIGHER ED PLACEMENT AGREEMENT	EARNED EARNED-SPANISH ELA / MATH

Fig. 2.2.5.11.1-a

Fig. 2.2.5.11.1-b

Data Type: Character Length: 20 Number of Lines: 1

Format: XXXXXXXX-XXXXXXX

**Description**: The student's status regarding the Washington State Seal of Biliteracy and language.

**Business Rules**: If the student has earned Washington State Seal of Biliteracy, then this status should display EARNED-LANGUAGE, where "language" is one of the approved world languages. If the student has demonstrated proficiency in one or more world languages but not yet met the other requirements for the Seal, then this status would display as PROFICIENT-LANGUAGE. If the student has not earned and is not eligible to earn a Washington State Seal of Biliteracy, then the entire row should be displayed as \*\*\* or not include anything (no printed line). Additional examples of this display can be found in Appendix A of this document.

Allowable values

EARNED-LANGUAGE PROFICIENT-LANGUAGE

Notes:

**Example:** EARNED-SPANISH

### 2.2.5.12 WASHINGTON STATE HIGHER EDUCATION PLACEMENT AGREEMENT (Beginning with the Class of 2016)

******** ADDITIONAL STATE REQUIRE READING STANDARD WRITING STANDARD ENGLISH LANGUAGE ARTS STANDARD MATHEMATICS STANDARD HIGH SCHOOL & BEYOND PLAN WASHINGTON STATE HISTORY	XXXXXXXX XXXXXXXX XXXXXXXX XXXXXXXX XXXX	******** ADDITIONAL STATE REQUIRED READING STANDARD WRITING STANDARD ENGLISH LANGUAGE ARTS STANDARD MATHEMATICS STANDARD HIGH SCHOOL & BEYOND PLAN WASHINGTON STATE HISTORY	MET MET MET MET MET MET
**************************************	XXXXXXX XXXXXXXXXXXXXXXXXXXXXXXXXXXXXX	CERTIFICATE OF ACADEMIC ACHIEVEMENT WA STATE SEAL OF BILITERACY WA STATE HIGHER ED PLACEMENT AGREEMENT	EARNED EARNED-SPANISH ELA / MATH

Fig. 2.2.5.12-a Fig. 2.2.5.12-b

Data Type: Character Length: 50 Number of Lines: 1

Format: X....

**Description**: Beginning with the graduating class of 2016, students who receive a level 3 or a level 4 on the Smarter Balanced Assessment are eligible to use their scores to establish their readiness for college-level coursework when entering higher education institutions in the state of Washington.

**Business Rules**: If a student receives a level 3 or a level 4 on the Smarter Balanced Assessment, note that the student is eligible to use their scores for placement consideration. If the student received a level 1 or a level 2, then the entire row should be displayed as \*\*\* or not include anything (no printed line).

Allowable values

WA State Higher Ed Placement Agreement

#### Notes:

http://www.k12.wa.us/CurriculumInstruct/BridgetoCollege/pubdocs/CTC-SBAplacementagreement.pdf http://www.k12.wa.us/CurriculumInstruct/BridgetoCollege/pubdocs/BI-SBACAgreement.pdf

**Example:** WA STATE HIGHER ED PLACEMENT AGREEMENT

### 2.2.5.12.1 (WASHINGTON STATE HIGHER EDUCATION PLACEMENT AGREEMENT Status)

******** ADDITIONAL STATE REQUIREMENTS ** READING STANDARD WRITING STANDARD ENGLISH LANGUAGE ARTS STANDARD MATHEMATICS STANDARD HIGH SCHOOL & BEYOND PLAN WASHINGTON STATE HISTORY	*******
**************************************	TABILITOTOR STATE HISTORY

Fig. 2.2.5.12.1-a

Fig. 2.2.5.12.1-b

Data Type: Character Length: 10 Number of Lines: 1

Format: XXXX/XXXX

**Description**: Beginning with the graduating class of 2016, students who receive a level 3 or a level 4 on the Smarter Balanced Assessment are eligible to use their scores to establish their readiness for college-level coursework when entering higher education institutions in the state of Washington.

**Business Rules**: If the student is eligible to use their scores for placement consideration, then this status should display the content area that the student is eligible in. If the student is not eligible for placement consideration, then the entire row should be displayed as \*\*\* or not include anything (no printed line).

#### Allowable values

ELA MATH ELA/MATH \*\*\*\*\*\*

#### Notes:

http://www.k12.wa.us/CurriculumInstruct/BridgetoCollege/pubdocs/CTC-SBAplacementagreement.pdf http://www.k12.wa.us/CurriculumInstruct/BridgetoCollege/pubdocs/BI-SBACAgreement.pdf

Example: ELA/MATH

### 2.2.6 ADDITIONAL DISTRICT REQUIREMENTS

****** ADDITIONAL DISTRICT REQUIREMENTS **	*****
XXXXXXXXXXXXXXXXXXXXXXXXXXXXXXXXXXXXXXX	XXXXXXX
XXXXXXXXXXXXXXXXXXXXXXXXXXXXXXXXXXXXXXX	XXXXXXX
XXXXXXXXXXXXXXXXXXXXXXXXXXXXXXXXXXXXXXX	XXXXXXX ******* ADDITIONAL DISTRICT REQUIREMENTS *******
XXXXXXXXXXXXXXXXXXXXXXXXXXXXXXXXXXXXXXX	XXXXXXX TECHNOLOGY COMPETENCY MET
XXXXXXXXXXXXXXXXXXXXXXXXXXXXXXXXXXXXXXX	XXXXXXX COMMUNITY SERVICE MET
******* END OF TRANSCRIPT RECORD *******	
	-:

Fig. 2.2.6-a Fig. 2.2.6-b

**Data Type**: Character **Length**: 52 **Number of Lines**: 1

Format: \*...\* X...X \*...\*

**Description**: This subsection is optional. Districts may provide the student's additional district graduation requirements.

**Business Rules**: Optional

**Notes**: As noted in the Layout section of this document, only display elements that apply to the student. Do not include those elements that do not apply. Do not display this subsection if it is not used.

**Example**: \*\*\*\*\*\* ADDITIONAL DISTRICT REQUIREMENTS \*\*\*\*\*\*\*

### 2.2.6.1 Additional District Requirements

*****	ADDIT	IONAL	DISTRICT	REQUIR	EMENTS	******
XXXXXXXXXX	XXXXXX	XXXXX	(X			XXXXXXX
XXXXXXXXXX	XXXXXX	XXXXX	(X			XXXXXXX
XXXXXXXXXX	XXXXXX	XXXXX	(X			XXXXXXX
XXXXXXXXXX	XXXXXX	XXXXX	(X			XXXXXXX
XXXXXXXXXX						XXXXXXX
*******	* END	OF TR	ANSCRIPT	RECORD	*****	****

*****	ADDIT	IONAI	DISTRIC	T REOUI	REMENTS	******
<b>TECHNOLOGY</b>	COMP	ETENC'	Y			MET
<b>COMMUNITY S</b>	ERVICE	Ε				MET
******	END	OF TH	RANSCRIPT	record	*****	* * * *

Fig. 2.2.6.1-a

Fig. 2.2.6.1-b

Data Type: Character Length: 40 Number of Lines: 1

Format: X...

**Description**: The district's additional requirements.

**Business Rules**: Optional

Notes:

**Example:** Community Service

### 2.2.6.1.1 (ADDITIONAL DISTRICT REQUIREMENTS Status)

****** ADDITIONAL DISTRICT REQUIREMENTS ******	**
XXXXXXXXXXXXXXXXXXXXXXXXXXXXXXXXXXXXXXX	XX
XXXXXXXXXXXXXXXXXXXXXXXXXXXXXXXXXXXXXXX	
XXXXXXXXXXXXXXXXXXXXXXXXXXXXXXXXXXXXXXX	<pre>******* ADDITIONAL DISTRICT REQUIREMENTS ***** *******************************</pre>
XXXXXXXXXXXXXXXXXXXXXXXXXXXXXXXXXXXXXXX	
XXXXXXXXXXXXXXXXXXXXXXXXXXXXXXXXXXXXXXX	COMMUNITY SERVICE MET
******* END OF TRANSCRIPT RECORD *******	******* END OF TRANSCRIPT RECORD *******
Fig. 2.2.6.1.1-a	Fig. 2.2.6.1.1-b

Data Type: Character Length: 7 Number of Lines: 1

Format: XXXXXXX

**Description**: The student's status towards meeting the additional district requirement.

**Business Rules**: Optional. A student who has completed the additional district requirement will have a value of MET displayed here.

Allowable values

MET WAIVED NOT MET

Notes:

Example: MET

#### 2.2.7 END OF TRANSCRIPT RECORD

\*\*\*\*\*\* END OF TRANSCRIPT RECORD \*\*\*\*\*\*\* Fig. 2.2.7

Data Type: Character Length: 48 Number of Lines: 1

Format: \*...\* X...X \*...\*

**Description**: The END OF TRANSCRIPT RECORD sub-section signifies that there is no more data provided on this transcript for the body section of the document.

#### **Business Rules:**

Notes: There should be one and only one instance of the END OF TRANSCRIPT RECORD sub-section, if multiple pages are required for a student's transcript this sub-section heading should appear only on the last page of the student's transcript.

Example: \*\*\*\*\*\*\* END OF TRANSCRIPT RECORD \*\*\*\*\*\*\*

#### 2.2.8 Seal of District

Data Type: Graphic

**Description**: The seal of the district, if available, printed as a watermark in the background of the document

body.

Business Rules: Optional.

**Notes**: The seal of the district, if available, replaces the Seal of the State of Washington. If the district does not have a district seal available, then no seal will be included.



### 2.3 Footer

The footer section of the Washington State Standardized High School Transcript is comprised of an area for a School or School District Logo, an authorized signature area, a space for page numbers and some additional information.

For information about the State of Washington High School Transcript please visit the OSPI website at	YOUR LOGO HERE	AUTHORIZED SIGNATURE		
www.k12.wa.us/transcripts.		TITLE	DATE	PAGE ## of ##
ig. 2.3-a				
For information about the State of Washington High School	YOUR	AUTHORIZED SIGNATURE		
Transcript please visit the OSPI website at www.k12.wa.us/transcripts.	LOGO HERE	TITLE	DATE	PAGE

Fig. 2.3-b

### 2.3.1 YOUR LOGO HERE

YOUR
LOGO
HERE

Fig. 2.3.1
Data Type: Graphic Length: Number of Lines:
Format:
<b>Description</b> : This space in the footer is provisioned for a graphic of the School District's logo or School's logo.
Business Rules: Optional.
Notes:
Example:

### 2.3.2 (AUTHORIZATION) Section

AUTHORIZED SIGNATURE		
TITLE	DATE	

Fig. 2.3.2

**Description**: The (AUTHORIZATION) section captures the authorized school official's signature and title and the date it was signed.

**Notes**: There is no heading for this section.

### 2.3.2.1 AUTHORIZATION SIGNATURE





Fig. 2.3.1-a

Fig. 2.3.1-b

Data Type: Character Length: 8 Number of Lines: 1

Format: ## of ##

**Description**: The page number x of y.

**Business Rules:** 

Notes:

**Example**: 01 of 01, or 1 of 1

#### 2.3.2.2 AUTHORIZED SIGNATURE

AUTHORIZED SIGNATURE	
TITLE	DATE

Fig. 2.3.2.1

Data Type: Length: Number of Lines: 1

Format:

**Description**: The signature of the authorized school official.

**Business Rules**: The signature of the authorized school official may be affixed electronically, subject to a written district policy that addresses signature security and assures that the authorized school official acknowledges, in writing, that affixing their signature electronically to the transcript is a legal and binding action.

**Notes**: The authorized school official is determined by the school district.

### 2.3.2.2 TITLE

AUTHORIZED SIGNATURE		-
TITLE	DATE	
		35

Fig. 2.3.2.2

Data Type: Length: Number of Lines: 1

Format:

**Description**: The title of the authorized school official.

**Business Rules:** 

Notes:

### 2.3.2.3 DATE

AUTHORIZED SIGNATURE		
TITLE	DATE	

Fig. 2.3.2.3

Data Type: Length: Number of Lines: 1

Format:

**Description**: The date the authorized school official certified the transcript.

**Business Rules:** 

Notes:

### 2.3.3 PAGE





Fig. 2.3.1-a

Fig. 2.3.1-b

Data Type: Character Length: 8 Number of Lines: 1

Format: ## of ##

**Description**: The page number x of y.

**Business Rules**:

Notes:

**Example**: 01 of 01, 1 of 1

### **Appendices**

<u>Appendix A – Examples</u>

Appendix B – References

<u>Appendix C – Associated Washington Administrative Code</u>

<u>Appendix D – Data Type Definitions</u>

Appendix E - Change Log

### **Appendix A - Examples**

### **Example #1 - Current Format and Alignment**

STUDENT INFORMATION				STATE HIGH SCHOOL ANSCRIPT	SCHOOL OF RECORD				
LEGAL NAME (LAST, FIRST NIDDLE) (and other/former names used)		REPORT MM/DD	DATE	GRADUATION DATE  MMYYYYY	SCHOOL NAME. ADDRESS. PHONE NUMBER				
XXXXXXXXXXXXXXXXXXXXXXXXXXXXXXXXXXXXXX	9	Brade Poi 4 4- 8+ 8- 8-	nt Table 8 = 4.0 I = 3.7 C = 3.3 S = 2.7 V = 2.7 = 2.3 S	ADT USED IN G.P.A.  **N Fass/No Pass  Fass/No Credit  **U Satisfactory/Unsatisfactory  **Withdraw  **SID:	>>>>>>>>>>>>>>>>>>>>>>>>>>>>>>>>>>>>>>				
PARENT(S)/GAURDIAN(S)  XXXXXXXXXXXXXXXXXXXXXXXXXXXXXXXXXXX	I	0+ D or F	-1.7 -1.3 -1.0 -0.0	GRADUATION RECUIREMENTS YEAR:	SCHOOL DISTRICT NAME XXXXXXXXXXXXXXXXXXXXXXXXXXXXXXXXXXXX				
		***	ecuont e	YYYY ATTENDED ***					
MM/YYYY MM/YYYY XXXXX	XXXXXX XXXXXX XXXXXX XXXXXX XXXXXX ***** itl Ba mbric	OXXXX OXXXX OXXXX OXXXX OXXXX oxxxx accal dge P	XXXXXXXXX XXXXXXXXXX XXXXXXXXXXXXXXXXX	City,	ve Z = Non-Instructional art				
		Comp al Co	Test mp Test	S = Science La T = Tech Prep	b				
***************					********				
		Cred Attp	Course Dsg	State Dist Crs Course Descript Code Code	tion Ltr Cred Cred Course Grd Earn Attp Dsg				
MO/YR: MM/YYYY GRI	#.##	#.## #.##	XXXXXX XXXXXX XXXXXX	##### XXXXXX XXXXXXXXXXXXXXXXXXXXXXXXX	R: MM/YYYY GRD LEV: ##  DXXXXXXXXXXXXXX XX± #.## #.## XXXXXX XXXXXXXXXXXXXXXXXXXXXX				
##### XXXXXX XXXXXXXXXXXXXXXXXXXXXXXXX			XXXXXX		XXXXXXXXXXXXXXXXXXXXXXXXXXXXXXXXXXXXXX				
##### XXXXXX XXXXXXXXXXXXXXXXXXXXXXXXX			XXXXXX		XXXXXXXXXXXXX XX± #.## #.## XXXXXX				
##### XXXXXX XXXXXXXXXXXXXXXXXXXXXXXXX		/S	XXXXXXX	100 (100 A	XXXXXXXXXXXXXXX XX± #.## #.## XXXXXX XXXXXXXXXXXXXXX XX± #.## #.## XXXXXX				
##### XXXXXX XXXXXXXXXXXXXXXXXXXXXXXXX	#.##	£3333	XXXXXX		XXXXXXXXXXXXXXX XX± #.## #.## XXXXXX				
	LEV:	A22333	Seal		OD AND CUMULATIVE SUMMARY *****  ed Cred GPA GPA GPA				
##### XXXXXX XXXXXXXXXXXXXXXXXXXXXXXXX		VS	XXXXXXX	/Lev Mo/Yr Ea	rn Attp Earn Attp Pts GPA				
##### XXXXXX XXXXXXXXXXXXXXXXXXXXXXXXX			XXXXXX		:## #.## #.## #.## ###.## #.### :## #.## #.				
#### XXXXXX XXXXXXXXXXXXXXXXXXXXXXXXXX			XXXXXX	## MM/YYYY #	.## #.## #.## #.## ###.## #.###				
##### XXXXXX XXXXXXXXXXXXXXXXXXXXXXXXX			XXXXXXX		!## ### ### ### ##### #### !## ### ### #				
##### XXXXXX XXXXXXXXXXXXXXXXXXXXXXXXX			XXXXXX	## MM/YYYY #	.## #.## #.## #.## ###.## #.###				
#### XXXXXX XXXXXXXXXXXXXXXXXXXXXXXXXX	#.##	#.##	XXXXXX		!## ### ### ### ##### #### !## ### ### #				
MO/YR: MM/YYYY GRI	LEV:	: ##			·## #.## #.## #.## ###.## #.###				
#### XXXXXX XXXXXXXXXXXXXXXXXXXXXXXXXX	#.##	#.##	XXXXXX		:.## ##.## ##.## ##.## #.## #.###				
##### XXXXXX XXXXXXXXXXXXXXXXXXXXXXXXX			XXXXXX		NAL STATE REQUIREMENTS *******				
##### XXXXXX XXXXXXXXXXXXXXXXXXXXXXXXX			XXXXXX	READING STANDARD WRITING STANDARD	XXXXXXXX XXXXXXXX				
##### XXXXXX XXXXXXXXXXXXXXXXXXXXXXXXX			XXXXXX	ENGLISH LANGUAGE ARTS					
##### XXXXXX XXXXXXXXXXXXXXXXXXXXXXXXX			XXXXXX	MATHEMATICS STANDARD					
##### XXXXXX XXXXXXXXXXXXXXXXXXXXXXXXX			XXXXXX	HIGH SCHOOL & BEYOND					
#### XXXXXX XXXXXXXXXXXXXXXXXXXXXXXXXX	#.##	#.##	XXXXXX	WASHINGTON STATE HIST	ORY XXXXXX				
MO/YR: MM/YYYY GRI	LEV:	: ##		XXXXXXXXXXXXXXXXXXXXXXXXXXXXXXXXXXXXXXX	OXXXXXXXXXXXXXXXXXXXXXXXXXXXXXXXXXXXXX				
#### XXXXXX XXXXXXXXXXXXXXXXXXXXXXXXXX	#.##	#.##	XXXXXX	XXXXXXXXXXXXXXXXXXXXXXXXXXXXXXXXXXXXXXX					
#### XXXXXX XXXXXXXXXXXXXXXXXXXXXXXXXX			XXXXXX	XXXXXXXXXXXXXXXXXXXXXXXXXXXXXXXXXXXXXX					
##### XXXXXX XXXXXXXXXXXXXXXXXXXXXXXXX			XXXXXX	XXXXXXXXXXXXXXXXXXXXXXXXXXXXXXXXXXXXXX	AL DISTRICT REQUIREMENTS *******  OXXX XXXXXXX				
##### XXXXXX XXXXXXXXXXXXXXXXXXXXXXXXX				XXXXXXXXXXXXXXXXXXXXXXXXXXXXXXXXXXXXXXX					
##### XXXXXX XXXXXXXXXXXXXXXXXXXXXXXXX				XXXXXXXXXXXXXXXXXXXXXXXXXXXXXXXXXXXXXXX	OXXX XXXXXXX				
##### XXXXXX XXXXXXXXXXXXXXXXXXXXXXXXX				XXXXXXXXXXXXXXXXXXXXXXXXXXXXXXXXXXXXXX					
##### XXXXXX XXXXXXXXXXXXXXXXXXXXXXXXX	#.##	#.##	XXXXXX	XXXXXXXXXXXXXXXXXXXXXXXXXXXXXXXXXXXXXX	COCX XXXXXXXXXXXXXXXXXXXXXXXXXXXXXXXXXX				
For information about the State of Washington High So	chool	YOU		AUTHORIZED SIGNATURE					
Transcript please visit the OSPI website at		LOG	0		PAGE				
www.k12.wa.us/transcripts.		HEF		TITLE	DATE ## of ##				

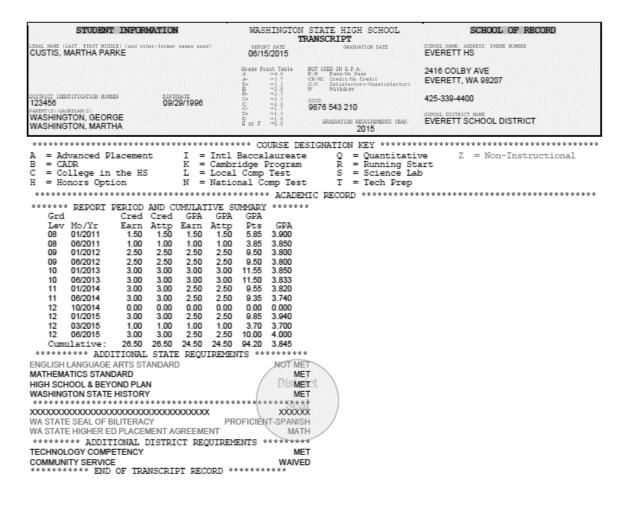
### Example #2 - Class of 2016 with a CAA and Washington State Seal of Biliteracy

STUDENT INFORMATION		STATE HIGH SCHOOL ANSCRIPT	SCHOOL OF RECORD				
LEGAL NAME (LAST. FIRST MIDCLE) (and other/former names used) CURTIS, MARTHA PARKE	REPORT DATE 06/15/2015	GRADUATION DATE 01/2015	SCHOOL NAME ADDRESS. PHONE NUMBER EVERETT HS				
	A = 4.0 A- = 3.7 B+ = 3.3 B = 3.0	NOT USED IN G.P.A. P/N Pass/No Pass CR-NC Credit/No Credit S/U Satisfactory/Unsatisfactory W Mithdraw	2416 COLBY AVE EVERETT, WA 98207				
DISTRICT IDENTIFICATION NUMBER BIRTHDATE 123456 09/29/1996	B- =2.7 C+ =2.3 C =2.0	SSID: 0070 543 340	425-339-4400				
PARENTIS LIGAURDIANIS LA WASHINGTON, GEORGE	D+ =1.3 D =1.0	9876 543 210 GRADUATION REQUIREMENTS YEAR:	SCHOOL DISTRICT NAME EVERETT SCHOOL DISTRICT				
WASHINGTON, MARTHA	E or F = 0.0	2015					
	*** SCHOOLS	S ATTENDED ***					
	JEFFERSON HS ALVA EDISON HS	AUBUR	NDER, VA				
*********							
B = CADR $K = Cam$ $C = College in the HS$ $L = Loc$	l Baccalaureate bridge Program al Comp Test ional Comp Test ******* ACADEM		art D				
	Cred Cred Course Earn Attp Dsg	State Dist Crs Course Descript Code Code	tion Ltr Cred Cred Course Grd Earn Attp Dsg				
	LEV: 09		R: 10/2014 GRD LEV: 12				
	0.50 0.50 B 0.50 0.50	05110 CHR200 CHOIR	W 0.00 0.00				
	0.50 0.50	01054 ENG879 AMERICA 02056 MAT300 ALGEBRA					
	0.50 0.50 B	10005 COM900 BUSINES					
02052 MAT100 ALEGBRA B	0.50 0.50 B	MTH525 BUSINES	S MATH W 0.00 0.00 B				
	LEV: 09 0.50 0.50 B		R: 01/2015 GRD LEV: 12				
		02056 MAT300 ALGEBRA 02051 ELE888 OFFICE A					
	0.00 0.00 B	1000\$ BUS223 COMPUT	ER APPLICATIONS A 0.50 0.50 T				
08009 PED121 WT TRAIN 1 A 06101 SPN100 SPANISH 1 A-	0.50 0.50 Seal						
	0.50 0.50 B	01054 ENG342 AMERICA 12104 BUS312 ACCOUN					
MO/YR: 01/2013 GRD	LEV: 10		IOD AND CUMULATIVE SUMMARY ******				
	0.50 0.50 B		red Cred GPA GPA GPA				
	0.50 0.50 B 0.50 0.50 HB		arn Attp Earn Attp Pts GPA 2.50 2.50 2.50 2.50 9.50 3.800				
	0.50 0.50 B		2.50 2.50 2.50 2.50 9.50 3.800 3.00 3.00 3.00 3.00 11.55 3.850				
02072 MAT200 GEOMETRY A	0.50 0.50 B		3.00 3.00 3.00 3.00 11.55 3.850 3.00 3.00 3.00 3.00 11.50 3.833				
	LEV: 10		2.50 2.50 2.50 2.50 9.55 3.820 2.50 2.50 2.50 2.50 9.35 3.740				
06102 SPN200 SPANISH 2 B+ 03051 BIO200 BIOLOGY B	0.50 0.50 B 0.50 0.50 BS	12 10/2014 (	0.00 0.00 0.00 0.00 0.00 0.00				
	0.50 0.50 HB		3.00 3.00 2.50 2.50 9.85 3.940 9.00 19.00 18.50 18.50 70.80 3.827				
	0.50 0.50 B		ONAL STATE REQUIREMENTS *******				
	0.50 0.50 B LEV: 11	READING STANDARD WRITING STANDARD	MET MET				
05167 TTT380 PHOTOGRAPHY A	0.50 0.50	ENGLISH LANGUAGE ARTS					
	0.50 0.50 A	MATHEMATICS STANDARD					
05110 CHR200 CHOIR A 04003 HST332 GEOGRAPHY IB B-	0.50 0.50 0.50 0.50 I	HIGH SCHOOL & BEYOND I WASHINGTON STATE HIST					
	0.50 0.50	*********	***********				
-	LEV: 11	WA STATE SEAL OF BILITE					
	0.50 0.50 0.50 0.50 A	WA STATE HIGHER ED PLA	ACEMENT AGREEMENT ELA / MATH				
	0.50 0.50 A 0.50 0.50	******* ADDITION TECHNOLOGY COMPETEN	AL DISTRICT REQUIREMENTS ********  ICY MET				
	0.50 0.50 I	COMMUNITY SERVICE	MET				
03001 ESC112 EARTH SCIENCE B+	0.50 0.50	· · · · · · · · · · · · · · · · · · ·	F TRANSCRIPT RECORD **********				
For information about the State of Washington High Sch Transcript please visit the OSPI website at	ool YOUR LOGO	AUTHORIZED SIGNATURE					
www.k12.wa.us/transcripts.	HERE	TITLE	DATE 01 of 01				

### Example #3 (page 1) – Class of 2016 without a CAA or CIA but with Proficiency in Washington State Seal of Biliteracy

STUDENT INFORMATION					WASHINGTON STATE HIGH SCHOOL					SCHOOL OF RECORD						
LEGAL NAME (LAST. FIRST MIDDLE) (and other/former names used)				TRANSCRIPT  REPORT DATE GRADUATION DATE						SCHOOL NAME ADDRESS. PHONE NUMBER						
CURTIS	S, MARTH	A PARKE				Brade Po: A A- B+ B	=4.0 =3.7 =3.3 =3.0	o 197	T USED IN "N Page "NC Credi "U Satis "Witho	No Pass t/No Credit		EVERETT HS 2416 COLBY AV EVERETT, WA 9				
123456	IDENTIFICATIO	IN NUMBER	BIRTHDATE 09/29/199	16		B 2+	-2.7 -2.3 -2.0		ID:			425-339-4400				
ARENT(S).	NGTON, G	EODOE	03/23/133			D+	-2.0 -1.7 -1.3	91	876 543	210		SCHOOL DISTRICT NAME				
	NGTON, N					E or F	=1.0		GRADUAT	2015	ENTS YEAR:	EVERETT SCHO	OL DI	STRIC	Т	
						***	SCH	OOLS	ATTEN	DED ***						
	09/ 09/ 09/ 11/ 01/	try 2010 2011 2013 2014 2015	06/2011 L 06/2013 T 10/2014 T 06/2015 E 05/2015 E		N MS S JEF S ALV IT HS IT CO	MMUN	SON H	is Olleg			AUBURN ALEXAN EVERET EVERET	TON, WA I, WA DER, VA T, WA T, WA				
	Advance		*********** ment I	= Int							ntitativ					
B = C = H =	CADR College Honors	in the Option	HS K	= Car = Loc = Nat	mbri cal ( tion	dge E Comp al Co	rogr Test mp T	am est	R S T	= Run = Sci = Tec	ning Sta ence Lab h Prep	rt				
		*****	*******	****	****	****	· ACA	ADEMI(			*******	******	****	****	****	******
State Crs	Course	Descrip	tion			Cred		se	State Crs	Course	Descripti	ion		Cred Earn		d Course
ode	Code	MO/V	R: 01/2011		LEV		239		Code	Code	MO/VP	: 01/2014		LEV:		- 229
4111	HISPNW		NW HISTORY	A		0.50			05167	TTT380	PHOTOGR		A	0.50		
	9ALG10			A-		0.50	В				US HISTOR	RY AP	В	0.50		Α
6101	SPN800	SPANISH	I	Α	0.50	0.50				CHR200		IN IB	A	0.50		
			R: 06/2011		LEV				04003		GEOGRAP		B- P	0.50		1
2052 6101	9ALG10 SDNR00	SPANISH		A- A		0.50	В		03001		EARTH SC		A-	0.50		
70101	31 14000		R: 01/2012		LEV	78	Di	stric	t \		MO/YR	: 06/2014	GRD	LEV:	: 11	
1001	ENG900			A		0.50	В	31	11054	TTT280	PHOTO IM		Α	0.50		
	BUS610			Α		0.50	- 6	Seal			US HISTOR	RY AP	В	0.50		Α
03001			HYSICAL SCIENC			0.00	В			CHR200 HST332	GEOGRAP	HY IB	A B-	0.50		1
	PED121 SPN200			A B+		0.50	В		,		TAL SEAR		P	0.50		
	MAT200			В		0.50			03001	ESC112	EARTH SC	IENCE	B+	0.50	0.50	
		MO/Y	R: 06/2012	GRD	LEV	: 09						: 10/2014		LEV:		
	ENG130			Α		0.50				CHR200	CHOIR AMERICAN	UIT	w	0.00		В
			& POTTERY 1	_ A		0.50					CALCULUS		W	0.00		
	PED121		'HYSICAL SCIENC N 1	A		0.00	В				YEARBOO		W	0.00		
	SPN200			Α-		0.50	В		10005			COMPUTERS	W	0.00		
2072	MAT200	GEOMET	RY	B+	0.50	0.50	В			MTH525	BUSINESS		W	0.00		В
		-	R: 01/2013		LEV				D2121	MAT120	MO/YR CALCULUS	: 01/2015	GRD A-	LEV: 0.50		В
	PED221 SPN300			A A-		0.50					OFFICE AIL		S	0.50		ь
	BIO200	BIOLOGY		B-		0.50			10005	BUS223	COMPUTE	R APPLICATIONS	S A	0.50	0.50	Т
	ENG231			A-		0.50					CONCERT		A	0.50		
	MUS555			A		0.50					ACCOUNT	LITERATURE NG	A	0.50		
12056	MAT300			A		0.50	В		10-7	200012		: 05/2015		LEV:		٠.
nanna	PED221		R: 06/2013	GRD A	LEV n.sn	0.50			01058	ENG101	ENGLISH 1		В		1.00	R
	SPN300					0.50	В				MO/YR	: 06/2015	GRD	LEV:	: 12	
	BIO200			В		0.50			02121	MAT120	CALCULUS		Α	0.50	0.50	В
	ENG231			A		0.50					OFFICE AII		S	0.50		-
	MUS555 MAT300			A A		0.50					CONCERT	R APPLICATIONS CHOIR		0.50		
				-	5.50	0.00	-		01054	ENG342		LITERATURE	A	0.50	0.50	В
									,							
			ate of Washington F SPI website at	ligh Sc	hool	YOU			AUTHORIZ	ED SIGNATURE						
	1pt piease 2.wa.us/tra		ori website at			LO(			TITLE			DATE	2			PAGE 01 of 02
												- 1				

### Example #3 (page 2) - Class of 2016 without a CAA or CIA but with Proficiency in Washington State Seal of Biliteracy



For information about the State of Washington High School Transcript please visit the OSPI website at www.k12.wa.us/transcripts.	YOUR LOGO	AUTHORIZED SIGNATURE		PAGE
	HERE	TITLE	DATE	02 of 02

### **Appendix B - References**

Helpful Websites (these were active at the time of writing/updating this guide):

Office of Superintendent of Public Instruction – Transcripts http://www.k12.wa.us/transcripts/

Washington Administrative Code (WAC) http://apps.leg.wa.gov/wac/

Washington Administrative Code (WAC) section 392-415, SECONDARY EDUCATION—STANDARDIZED HIGH SCHOOL TRANSCRIPT

http://apps.leg.wa.gov/WAC/default.aspx?cite=392-415

Revised Code of Washington (RCW) <a href="http://apps.leg.wa.gov/rcw/">http://apps.leg.wa.gov/rcw/</a>

Revised Code of Washington (RCW) section 28A.230.090, High school graduation requirements or equivalencies — Reevaluation of graduation requirements — Review and authorization of proposed changes — Credit for courses taken before attending high school — Postsecondary credit equivalencies. <a href="http://apps.leg.wa.gov/RCW/default.aspx?cite=28A.230.090">http://apps.leg.wa.gov/RCW/default.aspx?cite=28A.230.090</a>

CADR course information <a href="http://www.wsac.wa.gov/">http://www.wsac.wa.gov/</a>

### **Appendix C - Associated Washington Administrative Code**

WAC 392-415-070 Mandatory high school transcript contents – Items – Timelines. http://apps.leg.wa.gov/WAC/default.aspx?cite=392-415-070

- (1) (a) The standardized high school transcript shall contain only the information listed in subsection (2) of this section in order to meet the statutory requirements under RCW 28A.230.125 for a statewide standardized transcript.
  - (b) Any other information the district or school may desire to include may be stapled to the transcript or otherwise provided with the transcript. Information that is not listed below shall not be included on the state standardized transcript:
- (2) (a) Authorized and required transcript information effective now:
  - (i) The student's legal name (last name, first name, and middle name(s) or middle initial(s)), and other or former names used;
  - (ii) The name(s) of parent(s) or guardian(s);
  - (iii) The student's birthdate (mm/dd/yyyy);
  - (iv) The student's school district identification number (if applicable);
  - (v) The school name, address, phone number, and name of the school district issuing the transcript;
  - (vi) A list of previous schools attended where credit was attempted (school name, city, state, and month and year of entrance and exit);
  - (vii) The student's academic history for all high school level courses attempted, including courses taken under RCW 28A.230.090(4) and including those courses where a student has withdrawn, and listed by report period for the grade level (month and year), course code and description, marks/grades earned as defined in WAC 392-415-050 (a mark/grade of "W" will be used to indicate a withdrawal from a course), credits attempted and earned as defined in WAC 392-415-040, grade point average as defined in WAC 392-415-055, and a report period and cumulative summary of the student's high school level academic history.
  - (viii) Credits attempted for courses taken more than once to improve a grade/mark may count only once toward the number of credits required for graduation, except that credits attempted for courses taken more than once to improve a grade may count toward the number of credits required for graduation on the condition that the letter grades earned for all attempts are included in the calculation of the student's grade point average. For the purpose of this subsection, districts and schools shall not convert letter grades to grades/marks not used in the grade point average calculation.
  - (b) Authorized and required additional transcript information in effect for students who first entered ninth grade in the 2002-03 school year. The following courses, for which college credit can be earned, shall be designated on the transcript with the designation coding indicated. Courses completed and credits earned through running start shall be noted with an "R" designation. Courses completed and credits earned through advanced placement shall be noted with an "A" designation. Courses completed and credits earned through college in the high school shall be noted with a "C" designation. Courses completed and credits earned through an international baccalaureate program shall be noted with an "I" designation. Courses completed which earn college credit through techprep and/or the corresponding credits or certification earned shall be noted with a "T" designation. Courses that meet

or satisfy higher education coordinating board core course requirements shall be noted with a "B" designation. Courses completed and credits earned through an honors option shall be noted with an "H" designation.

- (c) Authorized and required additional transcript information in effect beginning with students who first entered ninth grade in the 2004-05 school year:
  - (i) Notation that the high school and beyond plan graduation requirement was met or not met by the student:
  - (ii) Notation that the culminating project graduation requirement was met or not met by the student; and
  - (iii) If applicable, notation that the certificate of academic achievement graduation requirement was met or not met by the student; and
  - (iv) If applicable, notation that the certificate of individual achievement graduation requirement was met or not met by the student.
- (3) Each issuance of the transcript shall include a report date (mm/dd/yyyy), graduation date (noting month and year), end of transcript record (signifying no more authorized data), office of superintendent of public instruction (OSPI) transcript form version number, and page number ('x' of 'y').
- (4) The signature of the authorized school official (name, title, and date) and seal of the district, if available. The signature of the authorized school official may be affixed electronically, subject to a written district policy that addresses signature security and assures that the authorized school official acknowledges, in writing, that affixing their signature electronically to the transcript is a legal and binding action.

[Statutory Authority: [RCW 28A.230.125]. 06-23-041, amended and recodified as § 392-415-070, filed 11/7/06, effective 12/8/06. Statutory Authority: RCW 28A.305.220. 05-19-106, § 180-57-070, filed 9/20/05, effective 10/21/05; 04-22-059, § 180-57-070, filed 10/29/04, effective 11/29/04; 03-04-055, § 180-57-070, filed 1/29/03, effective 3/1/03; 01-09-013, § 180-57-070, filed 4/6/01, effective 5/7/01. Statutory Authority: RCW 28A.04.155. 00-19-107, § 180-57-070, filed 9/20/00, effective 10/21/00; 85-01-017 (Order 18-84), § 180-57-070, filed 12/10/84.]

### **Appendix D - Data Type Definitions**

#### Integer

(Whole number) data from  $-2^31$  (-2,147,483,648) through  $2^31 - 1$  (2,147,483,647). This data type DOES NOT have a size parameter imposed in this guide.

#### **Decimal**

Fixed precision and scale numeric data from -10<sup>38</sup> +1 through 10<sup>38</sup> –1.

- Decimal (3,2) is a number with 3 total digits in the number (precision) and 2 of those digits must be to the right of the decimal point (scale).
- 1.00 is a valid number for Decimal (3,2).

#### **Date**

Date in either MM/DD/YYYY format or MM/YYYY format where DD is the 2 digit numeric representation of the day, MM is the 2 digit numeric representation of the month and YYYY is the four digit numeric representation of the year.

#### Character

Fixed-length or variable-length non-Unicode character data.

#### Graphic

Graphical image.

### Appendix E - Change Log

The change log describes changes made to the Layout Section of this document. (Cosmetic changes are not addressed within the change log.)

#### Edition 6.2 (2016-17)

#### 2.2.5.6, 2.2.5.6.1 SCIENCE STANDARD, (SCIENCE STANDARD Status)

The delay of the Science Standard until the Class of 2021 per House Bill 2224.

#### Edition 6.0 - 6.1 (2015-2016)

 Changed section numbering and updated descriptions, element details, graphics, and other general edits as necessary.

#### 2.2.2 Course Designation Key

Added course type: Z = Non-Instructional

# 2.2.5.1, 2.2.5.1.1, 2.2.5.2, 2.2.5.2.1, 2.2.5.3, 2.2.5.3.1, 2.2.5.6, 2.2.5.6.1, READING STANDARD, (READING STANDARD Status), WRITING STANDARD, (WRITING STANDARD Status), ENGLISH LANGUAGE ARTS, (ENGLISH LANGUAGE ARTS STANDARD Status), SCIENCE STANDARD, (SCIENCE STANDARD Status)

- The consolidation of the Reading and Writing Standards to create the English Language Arts Standard.
- The delay of the Science Standard until the Class of 2017 per RCW 28A.655.061.

### 2.2.5.11, 2.2.5.11.1, WASHINGTON STATE SEAL OF BILITERACY, (WASHING STATE SEAL OF BILITERACY Status)

- Added language.
- Added PROFICIENT as an allowable status.

### 2.2.5.12, 2.2.5.12.1, Washington State Higher Education Placement Agreement, (Washington State Higher Education Placement Agreement Status)

Added per Higher Education Placement Agreement.

#### **APPENDIX A**

Updated transcript examples.

#### Edition 5.0.4 (2014-2015)

 Changed section numbering and updated descriptions, element details, graphics, and other general edits as necessary.

### 2.2.5.1.1, 2.2.5.2.1, 2.2.5.3.1, 2.2.6.2.1 (READING STANDARD Status), (WRITING STANDARD Status), (MATHEMATICS STANDARD Status), (SCIENCE STANDARD Status)

Updated hyperlink and text.

### 2.2.5.8, 2.2.5.8.1 CULMINATING PROJECT (Ending with the class of 2014), (CULMINATING PROJECT Status)

Removed per <u>Engrossed Second Substitute Senate Bill 6552.</u>

#### 2.2.5.11 WASHINGTON STATE SEAL OF BILITERACY (Beginning with the Class of 2015)

• Added per RCW 28A.300.575/WAC 392-410-350.

#### **APPENDIX A**

Updated transcript examples.

#### Edition 5.0.3 (2012-2013)

#### 2.2.2 COURSE DESIGNATION KEY

Updated AP hyperlink and text.

#### 2.2.3.3 Description

Updated AP hyperlink and text.

#### 2.2.5 ADDITIONAL STATE REQUIREMENTS

Removed mathematics year 1 and year 2 sections per Engrossed House Bill 1450.

#### 2.2.5.3 MATHEMATICS STANDARD (Beginning with the Class of 2013)

Updated to include all years starting with the class of 2013.

#### 2.2.5.4, 2.2.5.4.1, 2.2.5.5, 2.2.5.5.1 MATHEMATICS YEAR 1/MATHEMATICS YEAR 2 and (Status)

Removed mathematics year 1 and year 2 sections per Engrossed House Bill 1450.

#### **APENDIX A**

Updated transcript examples.

#### Edition 5.0.2 (2012-2013)

#### 2.2.2 COURSE DESIGNATION KEY

- Updated references of Higher Education Coordinating Board (HECB) to Washington Student Achievement Council (WSAC).
- Changed "CADR/HECB Core" to "CADR".
- Included additional business rules and notes.

#### 2.2.3.3 DESCRIPTION

• Included additional formatting allowances and notes.

#### 2.2.3.9 GRD LEV

Updated to include all grade levels as allowable values.

#### 2.2.5.9, 2.2.5.9.1 WASHINGTON STATE HISTORY, (WASHINGTON STATE HISTORY Status)

• Updated to include "Waived" as an allowable value.

#### **APPENDIX A**

• Updated transcript examples.

#### **APPENDIX B**

Updated references.

#### **APPENDIX C**

Added website address.

#### Edition 5.0.1 (2012-2013)

### 2.2.5.10, 2.2.5.10.1 CERTIFICATE OF ACADEMIC ACHIEVEMENT or CERTIFICATE OF INDIVIDUAL ACHIEVEMENT and (Status)

• Updated the requirement to correctly display asterisks (\*) instead of X's when a student has not earned a CAA or CIA.

#### 2.2.2 COURSE DESIGNATION KEY

 Updated the school year as 2012-2013 to begin using the new course designation codes designations.

#### Edition 5.0.0 (2012-2013)

- Changed section numbering and updated descriptions, element details, graphics, and other general edits as necessary.
- Changed overall format and design.

#### 2.1.2.4 GRADUATION REQUIREMENTS YEAR

• Added Graduation Requirements Year in the header.

#### 2.2.2 COURSE DESIGNATION KEY

- Added Course Designation Code L = Local Competency Test.
- Added Course Designation Code N = National Competency Test.
- Added Course Designation Code Q = Quantitative.
- Added Course Designation Code S = Science Lab.

#### 2.2.3.1 STATE CRS CODE

• Added State Course Code to the Academic Record section.

#### 2.2.5.4, 2.2.5.4.1, 2.2.5.5, 2.2.5.5.1 MATHEMATICS YEAR 1/MATHEMATICS YEAR 2 and (Status)

Added mathematics year 1 and year 2 sections beginning with the graduation class of 2015.

#### 2.2.5.6, 2.2.5.6.1 SCIENCE STANDARD and (Status)

• Updated Science Standard section beginning with the graduation class of 2015.

#### 2.2.5.9, 2.2.5.9.1 WASHINGTON STATE HISTORY and (Status)

• Added Washington State History in the Additional State Requirements section.

#### 2.2.7, 2.2.7.1.1 ADDITIONAL DISTRICT REQUIREMENTS and (Status)

• Added a new subsection that is optional for districts labeled Additional District Requirements.

#### **APPENDIX A**

Updated transcript examples.

#### **APPENDIX B**

Updated and added references.

#### Edition 3.0.1 (2009-2010)

#### 2.1.3.2 STATE STUDENT ID (SSID)

Removed hyphens from SSID.

#### 2.2.2 COURSE DESIGNATION KEY (§)

- Revised Course Code Designation Key to reflect B = CADR/HECB Core.
- Added Course Designation K = Cambridge Program
  - Includes the following international curriculum/assessment programs of study offered by University of Cambridge:
    - General Certificate of Education (GCE) Advanced (A) and Advanced Subsidiary (AS) level courses
    - International General Certificate of Secondary Education (IGCSE) level courses

#### 2.2.2.8 SEAL OF THE STATE OF WASHINGTON

• Removed the State of Washington Seal requirement and replaced with seal of the district if, available, per WAC 392-415-070.

#### 2.2.5.11, 2.2.5.11.1, 2.2.5.12, 2.2.5.12.1 READING/WRITING STANDARD and (STATUS)

Replaced WASL references with high school assessment.

#### 2.2.5.13, 2.2.5.13.1, 2.2.5.14, 2.2.5.14.1 MATHEMATICS/SCIENCE STANDARD and (STATUS)

Added mathematics and science standard sections beginning with the graduating class of 2013.

#### **APPENDIX A**

• Updated and added transcript examples.

#### **APPENDIX B**

• Updated and added references.

#### Edition 2.0.1 (2007-2008)

The ownership of the transcript rules transferred from the State Board of Education to that of the Office of Superintendent of Public Instruction.

#### 2.1.3.2 STATE STUDENT ID (SSID)

• Added data element to the transcript.

#### **2.2.5 STATE ASSESSMENTS**

• Deleted entire section and related subsections per ESSB6475.

#### 2.2.5 ADDITIONAL STATE REQUIREMENTS (§)

- Changed entire section with new layout to address new language in ESSB6475 and honor the postponement of the CAA/CIA graduation requirement. These changes include the following:
  - Removed "dates met" for all "Additional State Requirements" elements
  - Removed "methods met" for all "Additional State Requirements" elements
  - Added Reading Standard header
  - Added Reading Standard status (MET, NOT MET, WAIVED)
  - Added Writing Standard header
  - Added Writing Standard status (MET, NOT MET, WAIVED)
  - Moved CAA/CIA header out of "Additional State Requirements" section so it is now displayed under that section
  - Moved CAA/CIA status out of "Additional State Requirements" section so it is now displayed under that section
  - CAA/CIA status is now only displayed when the student has EARNED a certificate, otherwise this row is displayed as \*\*\*\*\*\*\*

#### Edition 1.0.2 – 1.0.3

#### 1. 2.2.5.3 Sclr

Updated Business Rules to include new WAC language for item "B".

#### Edition 1.0.1 – 1.0.2

#### 1. 2.2.5 State Assessments

Changed entire subsection with new layout.

#### **Edition 1.0.0 – 1.0.1**

#### 1. 2.2.5.1.6 Scholar Designation

- Updated language to conform with HB2195.
- Changed SCHOLAR designation from a global designation for all assessments under WASL to a per subject assessment designation.

#### 2. 2.2.8 SEAL OF THE STATE OF WASHINGTON

• Added subsection to include the Seal of the State of Washington.

#### 3. 2.2.5.1.3 Lev

• Removed allowable value '0' from Business Rules.

#### 4. 2.2.5.2.3 Lev

• Removed allowable value '0' from Business Rules.

#### **Initial Creation of this Guide**

This document was initially prepared by Newel S. Rice, under the direction of The State Board of Education and the guidance of the Transcript Advisory Committee.